

Republic of the Philippines DEPARTMENT OF PUBLIC WORKS AND HIGHWAYS

CENTRAL OFFICE Manila



OCT 0 5 2023

DEPARTMENT ORDER)	SUBJECT:	Updated Guidelines in the Preparation
127)		of Conceptual Design, Detailed
)		Engineering Design, "As-Staked",
NO)		Revised, and "As-Built" Plans for
Series of 2023			Highway, Bridge and Water Projects
at 10/9/23			

To further elevate the standard and quality, avoid inconsistencies, and to provide more legible project plans that will ensure its effectiveness, productivity and adaptability to existing condition, the following guidelines shall be observed by all concerned offices of this Department in the preparation of Conceptual Design, Detailed Engineering Design (DED), "As-Staked", Revised and "As-Built" plans for highway, bridge and water projects:

- 1. All sheets in the set of Conceptual Design, DED, "As-Staked", Revised and "As-Built" plans for Highway, Bridge and Water Engineering and other related projects shall be uniform and of one standard A-2 size (420mm x 594mm) mylar paper.
- 2. To ensure that each part are presented clearly and readable when printed on A2-size mylar paper, the scale to be used for various components of the design plans shall be as follows,:
 - a. Plan (road) 1:1250; b. Profile (road) - 1:125;
 - c. Cross-sections (road) 1:100 (horizontal and vertical);
 - d. Plan, Profile and Cross- Appropriate scale depending on the length and sections (river/channel) width of the river/channel, and height of embankment/excavation;
 - e. General Plan and Elevation Appropriate scale depending on the length of the bridge and height of substructures, but not smaller than 1:500; and
 - f. Structural details, tables, notations, etc., shall vary depending on the scale and text fonts prescribed in the latest DGCS edition and/or the designer's discretion.
- 3. Draftsmanship shall be of professional quality. All plans shall be drafted and printed using computer-aided design (CAD) software.
- 4. The meaning and intent of the provisions and/or specifications under the General Notes shall be made clear and specific, and shall leave no room for misinterpretations that may lead to Variation Orders later on.
- 5. The title block for all sheets shall be made an integral part of the sheet of plan and not merely patched-up therein. Cover sheets and title blocks shall vary in composition

Website: https://www.dpwh.gov.phTel. No(s).: 5304-3000 / (02) 165-02



Page 2 of 3

depending on the preparing and approving office. Formats for the cover sheets and title blocks are as presented in the following annexes:

Cover Sheets:

Annexes "A-1" to "A-13" - Conceptual Design Plans
Annexes "B-1" to "B-18" - Detailed Engineering Design Plans
Annexes "C-1" to "C-6" - "As-Staked" Plans
Annexes "D-1" to "D-11" - Revised Plans
Annexes "E-1" to "E-6" - "As-Built" Plans

Title/Signature Blocks:

Annexes "F-1" to "F-3" - Conceptual Design Plans
Annexes "G-1" to "G-4" - Detailed Engineering Design Plans
Annexes "H-1" to "H-2" - "As-Staked" Plans
Annexes "I-1" to "I-3" - Revised Plans
Annexes "J-1" to "J-2" - "As-Built" Plans

NOTE: All dimensions to be shown are in millimeters.

- 6. For Conceptual and DED plans prepared by the Design Consultants and "As-Staked", Revised or "As-Built" Plans checked/reviewed by the Construction Supervision Consultants (CSC), all sheets, including the cover page, shall be provided with a liability waiver duly signed by their Project Manager. Similarly, for Design and Build Projects, all sheets of plan including the cover page shall be provided with a liability waiver duly signed by the Contractor's Project Manager, as indicated in annexes "B-14" to "B-18". The waiver shall also be made an integral part of all sheets and not merely patched-up. The format of the liability waivers shall be as presented in annexes "K-1" to "K-6".
- 7. All plans to be approved by the District Engineering Offices (DEOs) and Regional Offices (ROs), except for "As-Built" plans, shall be signed as prepared or reviewed by the Chief of the Planning and Design Section/Division. If the approval of the plan is within the delegated authority of the Central Office, all concerned Heads of the Implementing Offices must sign the final design plan prior to its submission to the Bureau of Design.
- 8. All sheets of the set of plan shall be neat, clean and without any crossed-out or voided portion therein. Plans with corrections made by the reviewing officials/offices shall be returned to the designing office for correction or replacement.
- 9. The text style shall be Arial for all parts of the plan. Text height may vary depending on the designer's discretion as long as all words are maintained legible and not smaller than 2mm. However, standard text heights for cover sheets and title blocks shall be as illustrated in annexes "L-1 to L-5".
- 10. All concerned officials that will sign the Cover Sheet and Title/Signature Block should stamp the date of their signing in the space provided therein. The date shall be stamped once the signatories has been affixed.

Updated Guidelines in the Preparation of Conceptual Design, Detailed Engineering Design, "As-Staked", Revised, and "As-Built" Plans for Highway, Bridge and Water Projects

Page 3 of 3

Soft/electronic copy (in editable CAD file) of said "Annexes" and sample drawing sheets can be downloaded from DPWH (Bureau of Design) intranet.

This order supersedes Department Order No. 55, Series of 2020 and shall take effect immediately.

5.1.3 RCR/LLL/DLB

Department of Public Works and Highways
Office of the Secretary

15mm from edge of the paper



C.Y. <YEAR> PROJECT CONCEPTUAL DESIGN PLAN FOR

<NAME OF PROJECT>

<SECTION>

<LOCATION>

<STATION LIMITS>

<NET LENGTH>

<ROAD SECTION / BRIDGE ID>

MOTE:
THE JACKS DATA ARE FOR REPURENCE ONLY, THE PROCURING BRITTY DOES NOT ARE FLUX CORRECT, UNTO DATE, ARE FAULT CORRECT, UNTO DATE, ARE PROCURING TO THE AREA OF THE STATE O

SUBMITTED:

REVIEWED AS TO DESIGN CONCEPT:

DATE

RECOMMENDED:

APPROVED:

<SIGNATURE>

<NAME>
PROJECT MANAGER
<CONSULTANT NAME>

<SIGNATURE>

<NAME>
CHIEF, PLANNING AND DESIGN SECTION

<SIGNATURE>
<NAME>
ASSISTANCE DISTRICT ENGINEER

DATE

<SIGNATURE>

<NAME>
DISTRICT ENGINEER

DATE

DATE

Conceptual Design Plan prepared by the Consultant and approved by the District Engineering Office



<REGIONAL OFFICE No.> <DISTRICT ENGINEERING OFFICE> <ADDRESS>

C.Y. <YEAR> PROJECT CONCEPTUAL DESIGN PLAN FOR

<NAME OF PROJECT>

<SECTION>

<LOCATION>

<STATION LIMITS>

<NET LENGTH>

<ROAD SECTION / BRIDGE ID>

SUBMITTED:

DATE

REVIEWED AS TO DESIGN CONCEPT:

DATE

RECOMMENDED:

APPROVED:

<SIGNATURE>

<NAME> CHIEF, PLANNING AND DESIGN SECTION

<SIGNATURE>

<NAME> CHIEF, PLANNING AND DESIGN DIVISION

<SIGNATURE> <NAME> DISTRICT ENGINEER

<SIGNATURE>

<NAME>

REGIONAL DIRECTOR

DATE

Annex "A - 4"



REPUBLIC OF THE PHILIPPINES DEPARTMENT OF PUBLIC WORKS AND HIGHWAYS

C.Y. <YEAR> PROJECT CONCEPTUAL DESIGN PLAN FOR

<NAME OF PROJECT>

<SECTION>

<LOCATION>

<STATION LIMITS>

<NET LENGTH>

<ROAD SECTION / BRIDGE ID>

NOTE: THE ABOVE DATA ARE FOR REFERENCE CRLY. THE PROCURANG ENTITY DOES NOT GRANNWITTE THAT THERE DATA ARE FULLY DOPRECT UN-TO DATE, AND REPOSED FOR THE PROCURATION OF THE PROCURATION OF THE PROCURATION OF THE ACCURACY OF THE PROCURATION OF THE ACCURACY OF THE PROCURACY OF THE ACCURACY OF THE PROCURACY OF THE ACCURACY OF THE USE OF THE DESIGNATION OF THE PROCURACY OF THE ACCURACY OF THE USE OF THE DESIGNATION OF THE PROCURACY OF

SUBMITTED:

REVIEWED AS TO DESIGN CONCEPT:

RECOMMENDED:

APPROVED:

<SIGNATURE>

<NAME>
PROJECT MANAGER
<CONSULTANT NAME>

<SIGNATURE>

<NAME>
CHIEF, PLANNING AND DESIGN SECTION

<SIGNATURE>
<NAME>
DISTRICT ENGINEER

<NAME>
REGIONAL DIRECTOR

<SIGNATURE>

DATE

DATE

DATE

Conceptual Design Plan prepared by the Consultant, checked and recommended by the District Engineering Office and approved by the Regional Office

15mm from edge of the paper



<REGIONAL OFFICE No.>
<ADDRESS>

C.Y. <YEAR> PROJECT
CONCEPTUAL DESIGN PLAN FOR
<NAME OF PROJECT>

<LOCATION>
<STATION LIMITS>
<NET LENGTH>
<ROAD SECTION / BRIDGE ID>

SUBMITTED:

<SIGNATURE>

<NAME>
CHIEF, PLANNING AND DESIGN DIVISION

DATE

RECOMMENDED:

<SIGNATURE>

<NAME>
ASSISTANT REGIONAL DIRECTOR

DATE

APPROVED:

<SIGNATURE>

<NAME>
REGIONAL DIRECTOR

of the

from





REPUBLIC OF THE PHILIPPINES **DEPARTMENT OF PUBLIC WORKS AND HIGHWAYS**

< REGIONAL OFFICE No. > <ADDRESS>

C.Y. <YEAR> PROJECT CONCEPTUAL DESIGN PLAN FOR

<NAME OF PROJECT>

<SECTION>

<LOCATION>

<STATION LIMITS>

<NET LENGTH>

<ROAD SECTION / BRIDGE ID>

SUBMITTED:

REVIEWED AS TO DESIGN CONCEPT:

RECOMMENDED:

APPROVED:

<SIGNATURE>

<NAME> PROJECT MANAGER <CONSULTANT NAME> DATE

<SIGNATURE>

<NAME> CHIEF, PLANNING AND DESIGN DIVISION <NAME>

<SIGNATURE> ASSISTANT REGIONAL DIRECTOR

REGIONAL DIRECTOR

<SIGNATURE>

<NAME>

DATE

DATE

DATE

Conceptual Design Plan prepared by the Consultant and approved by the Regional Office



< REGIONAL OFFICE No > <ADDRESS>

C.Y. <YEAR> PROJECT CONCEPTUAL DESIGN PLAN FOR <NAME OF PROJECT>

<SECTION>

<LOCATION>

<STATION LIMITS>

<NET LENGTH>

<ROAD SECTION / BRIDGE ID>

SUBMITTED:

RECOMMENDED:

DATE

APPROVED:

<SIGNATURE>

<NAME>

CHIEF, PLANNING AND DESIGN DIVISION

DATE

<SIGNATURE>

<NAME> REGIONAL DIRECTOR <SIGNATURE>

<NAME> DIRECTOR IV, BUREAU OF DESIGN

DATE

<SIGNATURE>

<NAME> ASSISTANT SECRETARY FOR TECHNICAL SERVICES

<SIGNATURE>

<NAME> UNDERSECRETARY FOR TECHNICAL SERVICES DATE

< REGIONAL OFFICE No > <ADDRESS>

C.Y. <YEAR> PROJECT CONCEPTUAL DESIGN PLAN FOR <NAME OF PROJECT>

<SECTION>

<LOCATION>

<STATION LIMITS>

<NET LENGTH>

<ROAD SECTION / BRIDGE ID>

SUBMITTED:

RECOMMENDED:

DATE

APPROVED:

<SIGNATURE>

<NAME> PROJECT MANAGER <CONSULTANT NAME> <SIGNATURE>

<NAME> REGIONAL DIRECTOR <SIGNATURE> <NAME>

DIRECTOR IV, BUREAU OF DESIGN

DATE

<SIGNATURE>

<NAME> ASSISTANT SECRETARY FOR TECHNICAL SERVICES

<SIGNATURE>

<NAME> UNDERSECRETARY FOR TECHNICAL SERVICES DATE

DATE

Conceptual Design Plan prepared by the Consultant, checked and recommended by the Regional Office and approved at the Central Office

15mm from edge of the paper



<UPMO CLUSTER><ADDRESS>

C.Y. <YEAR> PROJECT
CONCEPTUAL DESIGN PLAN FOR
<NAME OF PROJECT>

<SECTION>

<LOCATION>

<STATION LIMITS>

<NET LENGTH>

<ROAD SECTION / BRIDGE ID>

SUBMITTED:

DATE

RECOMMENDED:

APPROVED:

<SIGNATURE>

<NAME>
PROJECT MANAGER
<UPMO CLUSTER>

<SIGNATURE>

<NAME>
PROJECT DIRECTOR
<UPMO CLUSTER>
DATE

<SIGNATURE>

<NAME>
DIRECTOR IV, BUREAU OF DESIGN

DATE

<SIGNATURE>

<NAME>
ASSISTANT SECRETARY FOR TECHNICAL SERVICES
DATE

<SIGNATURE>

<NAME>
UNDERSECRETARY FOR TECHNICAL SERVICES



<UPMO CLUSTER> <ADDRESS>

C.Y. <YEAR> PROJECT CONCEPTUAL DESIGN PLAN FOR <NAME OF PROJECT>

<SECTION>

<LOCATION>

<STATION LIMITS>

<NET LENGTH>

<ROAD SECTION / BRIDGE ID>

SUBMITTED:

RECOMMENDED:

DATE

<SIGNATURE>

<SIGNATURE>

<SIGNATURE> <NAME> PROJECT MANAGER

<NAME> PROJECT DIRECTOR <UPMO CLUSTER>

<SIGNATURE>

<NAME> DIRECTOR IV, BUREAU OF DESIGN

<NAME> ASSISTANT SECRETARY FOR

TECHNICAL SERVICES

<SIGNATURE>

APPROVED:

<NAME> UNDERSECRETARY FOR **TECHNICAL SERVICES**

<CONSULTANT NAME> DATE

DATE

Conceptual Design Plan prepared by the Consultant, checked and recommended by UPMO Cluster and approved at the Central Office 15mm from edge of the paper

Annex "A - 11 "



REPUBLIC OF THE PHILIPPINES DEPARTMENT OF PUBLIC WORKS AND HIGHWAYS

<UPMO CLUSTER>
<ADDRESS>

C.Y. <YEAR> PROJECT CONCEPTUAL DESIGN PLAN FOR

<NAME OF PROJECT>

<SECTION>

<LOCATION>

<STATION LIMITS>

<NET LENGTH>

<ROAD SECTION / BRIDGE ID>

HOTE ABOVE DAYA ARE FOR REFERENCE ONLY. THE PROCLIANO ENTITY DOES OF GRAND CHARLES THAT THESE BATA ARE PALLY CORRECT UN-TODATE, AND APPLICABLE TO THE PROJECT AT HAND THE CONTINUOUS CONSULTANT OF RESPONSIBLE FOR THE ACCUSING YMAD APPLICABLE TO ALL DAY INCLUDING THE ABOVE, THAT IT WILL, USE WI HIS DESIGNOCINISTRACTION SCHOOLS THAT AND APPLICABLE OF THE ACCUSING THE ABOVE.

SUBMITTED:

REVIEWED:

RECOMMENDED:

DATE

APPROVED:

<SIGNATURE>

<NAME>
PROJECT MANAGER
<CONSULTANT NAME>

<SIGNATURE>

<NAME>
PROJECT MANAGER
<INDEPENDENT CONSULTANT NAME>
DATE

<SIGNATURE>

<NAME>
PROJECT DIRECTOR
<UPMO CLUSTER>

<SIGNATURE>

<NAME>
DIRECTOR IV, BUREAU OF DESIGN

DATE

<SIGNATURE>

<NAME>
ASSISTANT SECRETARY FOR
TECHNICAL SERVICES
DATE

<SIGNATURE>

<NAME>
UNDERSECRETARY FOR TECHNICAL SERVICES

DATI

Conceptual Design Plan prepared by the Consultant, reviewed by Independent Consultant, checked and recommended by UPMO Cluster and approved at the Central Office



CENTRAL OFFICE MANILA

C.Y. <YEAR> PROJECT CONCEPTUAL DESIGN PLAN FOR

<NAME OF PROJECT>

<SECTION>

<LOCATION>

<STATION LIMITS>

<NET LENGTH>

<ROAD SECTION / BRIDGE ID>

SUBMITTED:

RECOMMENDED:

APPROVED:

<SIGNATURE>

<NAME>

CHIEF < CONCERNED DIVISION>

<SIGNATURE>

<NAME>
DIRECTOR IV, BUREAU OF DESIGN

<SIGNATURE>

<NAME>
ASSISTANT SECRETARY FOR TECHNICAL SERVICES

DATE

<SIGNATURE>

<NAME>

UNDERSECRETARY FOR

TECHNICAL SERVICES

DATE

DATE

Conceptual Design Plan prepared by the Bureau of Design, and approved at the Central Office



CENTRAL OFFICE
MANILA

C.Y. <YEAR> PROJECT CONCEPTUAL DESIGN PLAN FOR

<NAME OF PROJECT>

<SECTION>

<LOCATION>

<STATION LIMITS>

<NET LENGTH>

<ROAD SECTION / BRIDGE ID>

SUBMITTED:

RECOMMENDED:

DATE

APPROVED:

<\$IGNATURE>

<NAME>
PROJECT MANAGER
<CONSULTANT NAME>

<SIGNATURE>

<NAME>
DIRECTOR IV, BUREAU OF DESIGN

<SIGNATURE>

<NAME>
ASSISTANT SECRETARY FOR TECHNICAL SERVICES

<SIGNATURE>

<NAME>
UNDERSECRETARY FOR TECHNICAL SERVICES

DATE

Style = Arial Bold Text Height = 4,40mm

RECOMMENDED:

DATE

H=4.40mm

- H=6.40mm

Text Height = 6.40mm Style = Arial Bold

H=9.00mm Text Height = 9.00mm

H=7.80mm

Text Height = 7.80mm

Style = Arial Text Height = 6.40mm H=6.40mm

H=6.40mm

H=6.00mm

R=22.0mm R=23.0mm

C.Y. <YEAR> PROJECT -----

<REGIONAL OFFICE No.> <DISTRICT ENGINEERING OFFICE>

<ADDRESS>

Style = Arial

H=6.40mm Text Height = 6.40mm

Style = Arial Text Height = 6.40mm

<NAME OF PROJECT> ----

DETAILED ENGINEERING DESIGN PLAN FOR ----

Style = Arial Bold

Text Height = 8,00mm

Text Height = 6.00mm

<SECTION>

<LOCATION>

<STATION LIMITS>

<NET LENGTH>

<ROAD SECTION / BRIDGE ID> =

Style = Arial H=3.00mm Text Height = 3.00mm H=2.50mm Style = Arial APPROVED: Text Height = 2,50mm <SIGNATURE> <NAME> DISTRICT ENGINEER DATE

Detailed Engineering Design Plan prepared and approved by the District Engineering Office

<SIGNATURE>

<NAME>

ASSISTANT DISTRICT ENGINEER

H=3.0mm

<SÍGNATURE>

CHIEF, PLANNING AND DESIGN SECTION

<NAME> -

SUBMITTED:

DATE

Text Height = 3.00mm



C.Y. <YEAR> PROJECT
DETAILED ENGINEERING DESIGN PLAN FOR

<NAME OF PROJECT>

<SECTION>

<LOCATION>

<STATION LIMITS>

<NET LENGTH>

<ROAD SECTION / BRIDGE ID>

NOTE: THE REAL OF AMERICAN OF THE REPORTED BATCHESTERS RABBE
PRESENTED TO THE REPORTED BATCHESTERS RABBE
CONCERNMENT OF CHILD BENEVIOUS BATCHESTERS RABBE
CONCERNMENT OF CHILD BENEVIOUS BATCHESTERS AND RESIDENCE
THE LATTER DOT THE TEXTERS AND REPORTED BATCHESTERS AND RESIDENCE
THE LATTER DOT THE TEXTERS AND REPORTED BATCHESTERS AND RESIDENCE
THE LATTER DOT THE TEXTERS AND REPORTED BATCHESTERS AND REPORT AND REPORTED BATCHESTERS AND REPORTED BA

SUBMITTED:

REVIEWED:

DATE

RECOMMENDED:

APPROVED:

<SIGNATURE>

<NAME>
PROJECT MANAGER
<CONSULTANT NAME>

<SIGNATURE>

<NAME>
CHIEF, PLANNING AND DESIGN SECTION

<SIGNATURE>

<NAME>
ASSISTANT DISTRICT ENGINEER

<SIGNATURE>

<NAME>
DISTRICT ENGINEER

DATE

DATE

Detailed Engineering Design Plan prepared by the Consultant and approved by the District Engineering Office

ŏ



REPUBLIC OF THE PHILIPPINES **DEPARTMENT OF PUBLIC WORKS AND HIGHWAYS**

<REGIONAL OFFICE No.> <DISTRICT ENGINEERING OFFICE> <ADDRESS>

C.Y. <YEAR> PROJECT DETAILED ENGINEERING DESIGN PLAN FOR

<NAME OF PROJECT>

<SECTION>

<LOCATION>

<STATION LIMITS>

<NET LENGTH>

<ROAD SECTION / BRIDGE ID>

SUBMITTED:

REVIEWED:

RECOMMENDED:

APPROVED:

<SIGNATURE>

<NAME> CHIEF, PLANNING AND DESIGN SECTION <SIGNATURE>

<NAME> CHIEF, PLANNING AND DESIGN DIVISION <SIGNATURE>

<NAME> DISTRICT ENGINEER <SIGNATURE>

DATE

DATE

<NAME> REGIONAL DIRECTOR

ψō



REPUBLIC OF THE PHILIPPINES DEPARTMENT OF PUBLIC WORKS AND HIGHWAYS

C.Y. <YEAR> PROJECT
DETAILED ENGINEERING DESIGN PLAN FOR

<NAME OF PROJECT>

<SECTION>

<LOCATION>

<STATION LIMITS>

<NET LENGTH>

<ROAD SECTION / BRIDGE ID>

FIGURE 4. THE SIGN AMERICAN OF THE REPORTED BATCHESTING BALL
AND REGILATION OF BAC WAS THE APPROVAL BY THE AUTHORSE
AND REGILATION OF BAC WAS THE APPROVAL BY THE AUTHORSE
CONFIDENCE OF THE AUTHORSE
AND THE AUTHORSE
AND THE AUTHORSE
AND THE AUTHORSE
AND THE THE POST THE THORSE
AND THE AUTHORSE
AND THE AUTHORS
AND

SUBMITTED:

REVIEWED:

RECOMMENDED:

APPROVED:

<SIGNATURE>

<NAME>
PROJECT MANAGER
<CONSULTANT NAME>

<SIGNATURE>

<NAME>
CHIEF, PLANNING AND DESIGN SECTION

<SIGNATURE>

<NAME>
DISTRICT ENGINEER

<SIGNATURE>

<NAME>
REGIONAL DIRECTOR

DAT

DATE

DATE



<REGIONAL OFFICE No.>
 <ADDRESS>

C.Y. <YEAR> PROJECT
DETAILED ENGINEERING DESIGN PLAN FOR
<NAME OF PROJECT>

<SECTION>

<LOCATION>

<STATION LIMITS>

<NET LENGTH>

<ROAD SECTION / BRIDGE ID>

SUBMITTED:

<SIGNATURE>

<NAME>
CHIEF, PLANNING AND DESIGN DIVISION

DATE

RECOMMENDED:

<SIGNATURE>

<NAME>
ASSISTANT REGIONAL DIRECTOR

DATE

APPROVED:

<SIGNATURE>

<NAME>
REGIONAL DIRECTOR



<REGIONAL OFFICE No.>
 <ADDRESS>

C.Y. <YEAR> PROJECT
DETAILED ENGINEERING DESIGN PLAN FOR
<NAME OF PROJECT>

<SECTION>

<LOCATION>

<STATION LIMITS>

<NET LENGTH>

<ROAD SECTION / BRIDGE ID>

TO THE R OF ANNEX W OF THE REVISED BALLBERTHING RELEASE

AND THE RELEASE OF COLUMN THE REVISED BALLBERTHING RELEASE

AND THE REVISED OF COLUMN THE REVISED BALLBERTHING RELEASE

AND THE REVISED OF COLUMN THE REPORT COLUMN THE REPORT OF THE REVISED BALLBERTHING REPORT OF THE REPORT O

SUBMITTED:

REVIEWED:

DATE

RECOMMENDED:

APPROVED:

<SIGNATURE>

<NAME>
PROJECT MANAGER
<CONSULTANT NAME>

<SIGNATURE>

<NAME>
CHIEF, PLANNING AND DESIGN DIVISION

<SIGNATURE>

<NAME>
ASSISTANT REGIONAL DIRECTOR

<SIGNATURE>

<NAME>
REGIONAL DIRECTOR

DATE

DATE

Detailed Engineering Design Plan prepared by the Consultant and approved by the Regional Office



<REGIONAL OFFICE No.>
 <ADDRESS>

C.Y. <YEAR> PROJECT
DETAILED ENGINEERING DESIGN PLAN FOR
<NAME OF PROJECT>

<SECTION>

<LOCATION>

<STATION LIMITS>

<NET LENGTH>

<ROAD SECTION / BRIDGE ID>

SUBMITTED:

DATE

RECOMMENDED:

DATE

APPROVED:

<SIGNATURE>

<NAME>

CHIEF, PLANNING AND DESIGN DIVISION

<SIGNATURE>

<NAME>
REGIONAL DIRECTOR

<SIGNATURE>

<NAME>
DIRECTOR IV, BUREAU OF DESIGN

DATE

<SIGNATURE>

<NAME>
ASSISTANT SECRETARY FOR TECHNICAL SERVICES

DATE

<SIGNATURE>

<NAME>
UNDERSECRETARY FOR TECHNICAL SERVICES

ŏ



REPUBLIC OF THE PHILIPPINES **DEPARTMENT OF PUBLIC WORKS AND HIGHWAYS**

<REGIONAL OFFICE No.> <ADDRESS>

C.Y. <YEAR> PROJECT DETAILED ENGINEERING DESIGN PLAN FOR <NAME OF PROJECT>

<SECTION>

<LOCATION>

<STATION LIMITS>

<NET LENGTH>

<ROAD SECTION / BRIDGE ID>

SUBMITTED:

RECOMMENDED:

DATE

APPROVED:

<SIGNATURE>

<NAME> PROJECT MANAGER <CONSULTANT NAME> <SIGNATURE>

<NAME> REGIONAL DIRECTOR <SIGNATURE>

<NAME> DIRECTOR IV, BUREAU OF DESIGN

DATE

<SIGNATURE>

<NAME> ASSISTANT SECRETARY FOR TECHNICAL SERVICES

<NAME> UNDERSECRETARY FOR TECHNICAL SERVICES DATE

<SIGNATURE>

the

οť



REPUBLIC OF THE PHILIPPINES DEPARTMENT OF PUBLIC WORKS AND HIGHWAYS

<UPMO CLUSTER> <ADDRESS>

C.Y. <YEAR> PROJECT
DETAILED ENGINEERING DESIGN PLAN FOR

<NAME OF PROJECT>

<SECTION>

<LOCATION>

<STATION LIMITS>

<NET LENGTH>

<ROAD SECTION / BRIDGE ID>

SUBMITTED:

RECOMMENDED:

APPROVED:

<SIGNATURE>

<NAME>
PROJECT MANAGER
<UPMO CLUSTER>

<SIGNATURE>

<NAME>
PROJECT DIRECTOR
<UPMO CLUSTER>
DATE

<SIGNATURE>

<NAME>
DIRECTOR IV, BUREAU OF DESIGN

DATE

<SIGNATURE>

<NAME>
ASSISTANT SECRETARY FOR TECHNICAL SERVICES

ATE

<SIGNATURE>

<NAME>
UNDERSECRETARY FOR TECHNICAL SERVICES

the

ψõ



REPUBLIC OF THE PHILIPPINES DEPARTMENT OF PUBLIC WORKS AND HIGHWAYS

<UPMO CLUSTER><ADDRESS>

C.Y. <YEAR> PROJECT DETAILED ENGINEERING DESIGN PLAN FOR

<NAME OF PROJECT>

<SECTION>

<LOCATION>

<STATION LIMITS>

<NET LENGTH>

<ROAD SECTION / BRIDGE ID>

NOTE

REPRESENTED TO THIS 6 OF ARREST NOT THE REVISED BELLERSTRISS HELDS

AND RECOLLECTED OF ILL WILL THE APPROVAL BY THE AUTOCICION

LINCOLLECTED OF ILL WILL THE AUTOCIC DESCRIPTION OF ILL

LINCOLLECTED OF CONSELLINES HELDS CONSERVED THE INSTITUTION OF ILL

LINCOLLECTED OF CONSELLINES HELDS CONSERVED THE INSTITUTION OF ILL

LINCOLLECTED OF ILL WILL THE INSTITUTION OF ILL

LINCOLLECTED OF ILL WILL THE INSTITUTION OF ILL

LINCOLLECTED OF ILL

LINC

SUBMITTED:

ý

RECOMMENDED:

APPROVED:

<SIGNATURE>

<NAME>
PROJECT MANAGER
<CONSULTANT NAME>
DATE

<SIGNATURE>

<NAME>
PROJECT DIRECTOR
<UPMO CLUSTER>
DATE

<SIGNATURE>

<NAME>
DIRECTOR IV, BUREAU OF DESIGN

DATE

<SIGNATURE>

<NAME>
ASSISTANT SECRETARY FOR TECHNICAL SERVICES

DATE

<SIGNATURE>

<NAME>
UNDERSECRETARY FOR TECHNICAL SERVICES

30mm from edge of the paper



REPUBLIC OF THE PHILIPPINES DEPARTMENT OF PUBLIC WORKS AND HIGHWAYS

<UPMO CLUSTER><ADDRESS>

C.Y. <YEAR> PROJECT
DETAILED ENGINEERING DESIGN PLAN FOR
<NAME OF PROJECT>

<SECTION>

<LOCATION>

<STATION LIMITS>

<NET LENGTH>

<ROAD SECTION / BRIDGE ID>

NOTE: PRODUCT TO TIME & OF AMERIX NOT THE REPORTS DISPUSION FOR THE PROPERTY OF CHARLES OF AMERIX NOT THE REPORT DISPUSION OF CHARLES OF CHARLE

SUBMITTED:

REVIEWED:

RECOMMENDED:

APPROVED:

<SIGNATURE>

<SIGNATURE>

<SIGNATURE>

<SIGNATURE>

<SIGNATURE>

<SIGNATURE>

<NAME>
PROJECT MANAGER
<CONSULTANT NAME>
DATE

<NAME>
PROJECT MANAGER
<INDEPENDENT CONSULTANT NAME>
DATE

<NAME>
PROJECT DIRECTOR
<UPMO CLUSTER>
DATE

<NAME>
DIRECTOR IV, BUREAU OF DESIGN

ASSISTANT SECRETARY FOR TECHNICAL SERVICES

UNDERSECRETARY FOR TECHNICAL SERVICES

DATE

DATE

Detailed Engineering Design Plan prepared by the Consultant, reviewed by Independent Consultant, checked and recommended by UPMO Cluster and approved at the Central Office

15mm from edge of the paper

Annex "B - 12"

REPUBLIC OF THE PHILIPPINES DEPARTMENT OF PUBLIC WORKS AND HIGHWAYS

CENTRAL OFFICE
MANILA

C.Y. <YEAR> PROJECT
DETAILED ENGINEERING DESIGN PLAN FOR
<NAME OF PROJECT>

<SECTION>

<LOCATION>

<STATION LIMITS>

<NET LENGTH>

<ROAD SECTION / BRIDGE ID>

SUBMITTED:

RECOMMENDED:

APPROVED:

<SIGNATURE>

<NAME>

CHIEF, <CONCERNED DIVISION>

DATE

<SIGNATURE>

<NAME>
DIRECTOR IV, BUREAU OF DESIGN

DATE

<SIGNATURE>

<NAME>
ASSISTANT SECRETARY FOR TECHNICAL SERVICES

DATE

<SIGNATURE>

<NAME>
UNDERSECRETARY FOR TECHNICAL SERVICES



CENTRAL OFFICE MANILA

C.Y. <YEAR> PROJECT
DETAILED ENGINEERING DESIGN PLAN FOR

<NAME OF PROJECT>

<SECTION>

<LOCATION>

<STATION LIMITS>

<NET LENGTH>

<ROAD SECTION / BRIDGE ID>

PROTES OF THE STATE OF AMERICA OF THE ENDALED BRY CENTRED BLAZ AND REQUIRED FOR A SHIR. THE AMPROVAL BY THE AM

SUBMITTED:

RECOMMENDED:

DATE

APPROVED:

<SIGNATURE>

<NAME>
PROJECT MANAGER
<CONSULTANT NAME>

<SIGNATURE>

<NAME>
DIRECTOR IV, BUREAU OF DESIGN

<SIGNATURE>

<NAME>
ASSISTANT SECRETARY FOR TECHNICAL SERVICES

<SIGNATURE>

<NAME>
UNDERSECRETARY FOR TECHNICAL SERVICES

DATE

Annex "B - 14"

the



REPUBLIC OF THE PHILIPPINES **DEPARTMENT OF PUBLIC WORKS AND HIGHWAYS**

<REGIONAL OFFICE No.> <DISTRICT ENGINEERING OFFICE> <ADDRESS>

C.Y. <YEAR> PROJECT DETAILED ENGINEERING DESIGN PLAN (DESIGN AND BUILD) FOR

<NAME OF PROJECT>

<SECTION>

<LOCATION>

<STATION LIMITS>

<NET LENGTH>

<ROAD SECTION / BRIDGE ID>

SUBMITTED:

REVIEWED:

DATE

RECOMMENDED:

APPROVED:

<SIGNATURE>

<NAME> PROJECT MANAGER <CONTRACTOR NAME> <SIGNATURE>

<NAME> CHIEF, PLANNING AND DESIGN SECTION

<NAME>

<SIGNATURE> ASSISTANT DISTRICT ENGINEER

DATE

<SIGNATURE>

<NAME> DISTRICT ENGINEER

the

of

from

DEPARTMENT OF PUBLIC WORKS AND HIGHWAYS

<REGIONAL OFFICE No.> <DISTRICT ENGINEERING OFFICE> <ADDRESS>

C.Y. <YEAR> PROJECT DETAILED ENGINEERING DESIGN PLAN (DESIGN AND BUILD) FOR

<NAME OF PROJECT>

<SECTION>

<LOCATION>

<STATION LIMITS>

<NET LENGTH>

<ROAD SECTION / BRIDGE ID>

SUBMITTED:

DATE

REVIEWED:

DATE

RECOMMENDED:

APPROVED:

<SIGNATURE>

<NAME> PROJECT MANAGER <CONTRACTOR NAME> <SIGNATURE>

<NAME> CHIEF, PLANNING AND DESIGN SECTION <SIGNATURE> <NAME>

DISTRICT ENGINEER

<SIGNATURE> <NAME>

REGIONAL DIRECTOR

DATE

DATE

Detailed Engineering Design Plan prepared by the Contractor, checked and recommended by the District Engineering Office and approved by the Regional Office (for Design and Build Projects)

the

o,



REPUBLIC OF THE PHILIPPINES **DEPARTMENT OF PUBLIC WORKS AND HIGHWAYS**

<REGIONAL OFFICE No.> <ADDRESS>

C.Y. <YEAR> PROJECT DETAILED ENGINEERING DESIGN PLAN (DESIGN AND BUILD) FOR <NAME OF PROJECT>

<SECTION>

<LOCATION>

<STATION LIMITS>

<NET LENGTH>

<ROAD SECTION / BRIDGE ID>

SUBMITTED:

REVIEWED:

DATE

RECOMMENDED:

DATE

APPROVED:

<SIGNATURE>

<NAME> PROJECT MANAGER <CONTRACTOR NAME> DATE

<SIGNATURE>

<NAME> CHIEF, PLANNING AND DESIGN DIVISION <SIGNATURE>

<NAME> ASSISTANT REGIONAL DIRECTOR

DATE

<SIGNATURE>

<NAME>

REGIONAL DIRECTOR

Detailed Engineering Design Plan prepared by the Contractor and approved by the Regional Office (for Design and Build Projects)

15mm from edge of the paper

Annex "B - 17"



REPUBLIC OF THE PHILIPPINES DEPARTMENT OF PUBLIC WORKS AND HIGHWAYS

<REGIONAL OFFICE No.>
 <ADDRESS>

C.Y. <YEAR> PROJECT
DETAILED ENGINEERING DESIGN PLAN (DESIGN AND BUILD) FOR

<NAME OF PROJECT>

<SECTION>

<LOCATION>

<STATION LIMITS>

<NET LENGTH>

<ROAD SECTION / BRIDGE ID>

WOTE

THE DESIGN AND BLILD CONTRACTOR SHALL BE SOULY REPORTBREE FOR THE DESIGN AND BLILD CONTRACTOR SHALL BE SOULY REPORTBREE FOR THE STATE OF THE S

SUBMITTED:

RECOMMENDED:

APPROVED:

<SIGNATURE>

<NAME>
PROJECT MANAGER

<SIGNATURE>

<NAME>
REGIONAL DIRECTOR

<SIGNATURE>
<NAME>
DIRECTOR IV, BUREAU OF DESIGN

<NAME>
ASSISTANT SECRETARY FOR TECHNICAL SERVICES

<SIGNATURE>

DATE

<NAME>
UNDERSECRETARY FOR TECHNICAL SERVICES

<SIGNATURE>

<CONTRACTOR NAME>

DATE

DATE

Detailed Engineering Design Plan prepared by the Contractor, checked and recommended by the Regional Office and approved at the Central Office (for Design and Build Projects)



<UPMO CLUSTER>
<ADDRESS>

C.Y. <YEAR> PROJECT
DETAILED ENGINEERING DESIGN PLAN (DESIGN AND BUILD) FOR

<NAME OF PROJECT>

<SECTION>

<LOCATION>

<STATION LIMITS>

<NET LENGTH>

<ROAD SECTION / BRIDGE ID>

PATE

THE DESIGN AND BILD CONTINCTOR BOAL BY SCREEN REPORTERIE FOR THE BOALD CONTINCTOR BOA

SUBMITTED:

RECOMMENDED:

DATE

APPROVED:

<SIGNATURE>

<NAME>
PROJECT MANAGER
<CONTRACTOR NAME>

<SIGNATURE>

<NAME>
PROJECT DIRECTOR
<UPMO CLUSTER>

<SIGNATURE>

<NAME>
DIRECTOR IV, BUREAU OF DESIGN

DATE

<SIGNATURE>

<NAME>
ASSISTANT SECRETARY FOR TECHNICAL SERVICES

DATE

<SIGNATURE>

<NAME> UNDERSECRETARY FOR TECHNICAL SERVICES DATE

Detailed Engineering Design Plan prepared by the Contractor, checked and recommended by the concerned UPMO Cluster and approved at the Central Office (for Design and Build Projects)

"As-Staked" Plan prepared by the Contractor and approved by the District Engineering Office

DATE

<SIGNATURE>

<NAME>

CHIEF, PLANNING AND DESIGN SECTION

<SIGNATURE>

<NAME>

ASSISTANT DISTRICT ENGINEER

DATE

<SIGNATURE>

<NAME>

DISTRICT ENGINEER

H=2.50mm Style = Arial Text Height = 2.50mm

<SIGNATURE>

CHIEF, < IMPLEMENTING SECTION>

DATE

<NAME> =

<NAME>

PROJECT MANAGER

<CONTRACTOR NAME>



<REGIONAL OFFICE No.> <DISTRICT ENGINEERING OFFICE> <ADDRESS>

> C.Y. <YEAR> PROJECT "AS-STAKED" PLAN FOR

<NAME OF PROJECT>

<SECTION>

<LOCATION>

<STATION LIMITS>

<NET LENGTH>

<ROAD SECTION / BRIDGE ID>

PREPARED:

REVIEWED AND SUBMITTED:

RECOMMENDED:

APPROVED:

<SIGNATURE>

<SIGNATURE> <NAME> <NAME> PROJECT MANAGER

<SIGNATURE>

<SIGNATURE>

<SIGNATURE>

<SIGNATURE>

<CONTRACTOR NAME>

CHIEF, < IMPLEMENTING SECTION> DATE

<NAME> CHIEF, PLANNING AND DESIGN SECTION

<NAME> DISTRICT ENGINEER

<NAME> ASSISTANT REGIONAL DIRECTOR

<NAME> REGIONAL DIRECTOR

DATE

DATE

DATE



<REGIONAL OFFICE No.>
<ADDRESS>

C.Y. <YEAR> PROJECT "AS-STAKED" PLAN FOR

<NAME OF PROJECT>

<SECTION>

<LOCATION>

<STATION LIMITS>

<NET LENGTH>

<ROAD SECTION / BRIDGE ID>

PREPARED:

REVIEWED AND SUBMITTED:

DATE

RECOMMENDED:

APPROVED:

<SIGNATURE>

<NAME>
PROJECT MANAGER
<CONTRACTOR NAME>

<SIGNATURE>

<NAME>
CHIEF, <IMPLEMENTING DIVISION>

<SIGNATURE>

<NAME>
CHIEF, PLANNING AND DESIGN DIVISION

<NAME>
ASSISTANT REGIONAL DIRECTOR

<SIGNATURE>

<SIGNATURE>

<NAME>
REGIONAL DIRECTOR

DATE

DATE

DATE

edge of the paper



REPUBLIC OF THE PHILIPPINES DEPARTMENT OF PUBLIC WORKS AND HIGHWAYS

<REGIONAL OFFICE No.>
<ADDRESS>

C.Y. <YEAR> PROJECT "AS-STAKED" PLAN FOR

<NAME OF PROJECT>

<SECTION>

<LOCATION>

<STATION LIMITS>

<NET LENGTH>

<ROAD SECTION / BRIDGE ID>

PREPARED:

SUBMITTED:

DATE

RECOMMENDED:

DATE

APPROVED:

<SIGNATURE>

<NAME>
PROJECT MANAGER
<CONTRACTOR NAME>

<SIGNATURE>

<NAME>
CHIEF, <iMPLEMENTING DIVISION>

<SIGNATURE>

<NAME>
REGIONAL DIRECTOR

<SIGNATURE>
<NAME>
DIRECTOR IV, BUREAU OF DESIGN

<NAME>
ASSISTANT SECRETARY FOR
TECHNICAL SERVICES

<SIGNATURE>

ATE

<SIGNATURE>

<NAME>
UNDERSECRETARY FOR
TECHNICAL SERVICES
DATE

DATE

5mm from edge of the paper



REPUBLIC OF THE PHILIPPINES DEPARTMENT OF PUBLIC WORKS AND HIGHWAYS

<UPMO CLUSTER><ADDRESS>

C.Y. <YEAR> PROJECT "AS-STAKED" PLAN FOR

<NAME OF PROJECT>

<SECTION>

<LOCATION>

<STATION LIMITS>

<NET LENGTH>

<ROAD SECTION / BRIDGE ID>

PREPARED:

SUBMITTED:

DATE

RECOMMENDED:

APPROVED:

<SIGNATURE>

<NAME>
PROJECT MANAGER
<CONTRACTOR NAME>

<SIGNATURE>

<NAME>
PROJECT MANAGER
<UPMO CLUSTER>

<SIGNATURE>

<NAME>
PROJECT DIRECTOR
<UPMO CLUSTER>

<SIGNATURE>

DATE

DIRECTOR IV, BUREAU OF DESIGN

<SIGNATURE>

<NAME>

ASSISTANT SECRETARY

ASSISTANT SECRETARY FOR TECHNICAL SERVICES DATE <SIGNATURE>

<NAME>
UNDERSECRETARY FOR
TECHNICAL SERVICES
DATE



<UPMO CLUSTER> <ADDRESS>

C.Y. <YEAR> PROJECT "AS-STAKED" PLAN FOR

<NAME OF PROJECT>

<SECTION>

<LOCATION>

<STATION LIMITS>

<NET LENGTH>

<ROAD SECTION / BRIDGE ID>

PREPARED:

REVIEWED AND SUBMITTED:

RECOMMENDED:

DATE

APPROVED:

<SIGNATURE>

<SIGNATURE>

<SIGNATURE>

<SIGNATURE>

DATE

<SIGNATURE> <NAME>

<SIGNATURE>

<NAME> PROJECT MANAGER <CONTRACTOR NAME> DATE

<NAME> PROJECT MANAGER <CONSRUCTION SUPERVISION CONSULTANT> DATE

<NAME> PROJECT DIRECTOR <UPMO CLUSTER>

<NAME> DIRECTOR IV, BUREAU OF DESIGN

ASSISTANT SECRETARY FOR TECHNICAL SERVICES

<NAME> UNDERSECRETARY FOR **TECHNICAL SERVICES**

R=28.0mm

15mm from edge of the paper

Annex "D - 1"

Revised Plan prepared by the Contractor and approved by the District Engineering Office

< REGIONAL OFFICE No.> <DISTRICT ENGINEERING OFFICE> <ADDRESS>

> C.Y. <YEAR> PROJECT **REVISED PLAN FOR**

<NAME OF PROJECT>

<SECTION>

<LOCATION>

<STATION LIMITS>

<NET LENGTH>

<ROAD SECTION / BRIDGE ID>

Text Height = 3.00mm

H=3.0mm Text Height = 3,00mm PREPARED:

REVIEWED AND SUBMITTED:

DATE

<SIGNATURE>

<NAME> PROJECT MANAGER <CONTRACTOR NAME>

<SIGNATURE> <NAME> CHIEF, < IMPLEMENTING SECTION>

<SIGNATURE> <NAME> CHIEF, PLANNING AND DESIGN SECTION

DATE

Style = Arial Bold

Text Height = 4.40mm

<SIGNATURE> <NAME> ASSISTANT DISTRICT ENGINEER

RECOMMENDED:

DATE

<SIGNATURE> <NAME> DISTRICT ENGINEER

APPROVED:

H=3.00mm

Style = Arial Text Height = 2.50mm

H=2.50mm

Revised Plan prepared by the Contractor, concurred by the Design Consultant and approved by the District Engineering Office



C.Y. <YEAR> PROJECT REVISED PLAN FOR

<NAME OF PROJECT>

<SECTION>

<LOCATION>

<STATION LIMITS>

<NET LENGTH>

<ROAD SECTION / BRIDGE ID>

PREPARED:

REVIEWED AND SUBMITTED:

DATE

RECOMMENDED:

APPROVED:

<SIGNATURE>

<NAME>
PROJECT MANAGER
<CONTRACTOR NAME>

<SIGNATURE>

<NAME>
CHIEF, <IMPLEMENTING SECTION>

<SIGNATURE>

DATE

<NAMF>

CHIEF, PLANNING AND DESIGN SECTION

<SIGNATURE>

<NAME>
DISTRICT ENGINEER

<SIGNATURE>

<NAME>
ASSISTANT REGIONAL DIRECTOR

<SIGNATURE>

<NAME>
REGIONAL DIRECTOR

DATE

DATE



C.Y. <YEAR> PROJECT REVISED PLAN FOR

<NAME OF PROJECT>

<SECTION>

<LOCATION>

<STATION LIMITS>

<NET LENGTH>

<ROAD SECTION / BRIDGE ID>

ADDS:

AD

PROJECT MANUSCRIP

PREPARED:

REVIEWED AND SUBMITTED:

RECOMMENDED:

APPROVED:

<SIGNATURE>

<NAME>
PROJECT MANAGER
<CONTRACTOR NAME>

<SIGNATURE>

<NAME>
CHIEF, <IMPLEMENTING SECTION>

<SIGNATURE>

<NAME>

CHIEF, PLANNING AND DESIGN SECTION

<SIGNATURE>

<NAME>
DISTRICT ENGINEER

<SIGNATURE>

-NIA BAT-

<SIGNATURE>

DATE

DATE

DATE

DATE

<NAME>
ASSISTANT REGIONAL DIRECTOR

<NAME>
REGIONAL DIRECTOR



< REGIONAL OFFICE No > <ADDRESS>

> C.Y. <YEAR> PROJECT **REVISED PLAN FOR**

<NAME OF PROJECT>

<SECTION>

<LOCATION>

<STATION LIMITS>

<NET LENGTH>

<ROAD SECTION / BRIDGE ID>

PREPARED:

REVIEWED AND SUBMITTED:

DATE

RECOMMENDED:

APPROVED:

<SIGNATURE>

<NAME> PROJECT MANAGER <CONTRACTOR NAME> <SIGNATURE>

<NAME> CHIEF, < IMPLEMENTING DIVISION> <SIGNATURE>

<NAME> CHIEF, PLANNING AND DESIGN DIVISION

<NAME> ASSISTANT REGIONAL DIRECTOR

<SIGNATURE>

<NAME> REGIONAL DIRECTOR

<SIGNATURE>

DATE

DATE



<REGIONAL OFFICE No.> <ADDRESS>

> C.Y. <YEAR> PROJECT REVISED PLAN FOR

<NAME OF PROJECT>

<SECTION>

<LOCATION>

<STATION LIMITS>

<NET LENGTH>

<ROAD SECTION / BRIDGE ID>

PREPARED:

REVIEWED AND SUBMITTED:

DATE

RECOMMENDED:

APPROVED:

<SIGNATURE>

<NAME> PROJECT MANAGER <CONTRACTOR NAME> <SIGNATURE>

<NAME> CHIEF, <!MPLEMENTING DIVISION> <SIGNATURE>

<NAME> CHIEF, PLANNING AND DESIGN DIVISION

<SIGNATURE> <NAME> ASSISTANT REGIONAL DIRECTOR

<SIGNATURE> <NAME> REGIONAL DIRECTOR

DATE

DATE

DATE

< REGIONAL OFFICE No. > <ADDRESS>

C.Y. <YEAR> PROJECT REVISED PLAN FOR

<NAME OF PROJECT>

<SECTION>

<LOCATION>

<STATION LIMITS>

<NET LENGTH>

<ROAD SECTION / BRIDGE ID>

PREPARED:

SUBMITTED:

DATE

RECOMMENDED:

APPROVED:

<SIGNATURE>

<NAME> PROJECT MANAGER <CONTRACTOR NAME> <SIGNATURE>

<NAME> CHIEF, <IMPLEMENTING DIVISION>

REGIONAL DIRECTOR

<SIGNATURE>

<NAME>

<SIGNATURE> <NAME> DIRECTOR IV, BUREAU OF DESIGN

<NAME> ASSISTANT SECRETARY FOR

<SIGNATURE>

<SIGNATURE>

<NAME>

DATE

เริกกก from edge of the paper



REPUBLIC OF THE PHILIPPINES DEPARTMENT OF PUBLIC WORKS AND HIGHWAYS

<REGIONAL OFFICE No.>
<ADDRESS>

C.Y. <YEAR> PROJECT REVISED PLAN FOR

<NAME OF PROJECT>

<SECTION>

<LOCATION>

<STATION LIMITS>

<NET LENGTH>

<ROAD SECTION / BRIDGE ID>

MOTE:

PARESTAT TO TRUE 1 OF EMPT DEPARTMENT ORDER IN 19 SORES 200. TO
TO 19 HE RECOMMENDATION OF THE BRAILBOATH OWNER, EXCOPRISHING HE ARE ADMINISTRATION OF THE BRAILBOATH OWNER, EXCOPRISH DEPARTMENT OF THE BRAILBOATH OWNER, EXCOPRISH DEPARTMENT OF THE BRAILBOATH OWNER, AND TH

PREPARED:

SUBMITTED

RECOMMENDED:

DATE

APPROVED:

<SIGNATURE>

<NAME>
PROJECT MANAGER
<CONTRACTOR NAME>

<SIGNATURE>

<NAME>
CHIEF, <IMPLEMENTING DIVISION>

<SIGNATURE>

<NAME>
REGIONAL DIRECTOR

<SIGNATURE>

<NAME>
DIRECTOR IV, BUREAU OF DESIGN

<SIGNATURE>

<NAME>
ASSISTANT SECRETARY FOR TECHNICAL SERVICES

<SIGNATURE>

<NAME>
UNDERSECRETARY FOR TECHNICAL SERVICES

DATE

DATE

DATE

Revised Plan prepared by the Contractor, concurred by the Design Consultant, checked and recommended by the Regional Office and approved at the Central Office



<UPMO CLUSTER> <ADDRESS>

C.Y. <YEAR> PROJECT REVISED PLAN FOR

<NAME OF PROJECT>

<SECTION>

<LOCATION>

<STATION LIMITS>

<NET LENGTH>

<ROAD SECTION / BRIDGE ID>

PREPARED:

DATE

SUBMITTED:

RECOMMENDED:

DATE

APPROVED:

<SIGNATURE>

<NAME>
PROJECT MANAGER
<CONTRACTOR NAME>

<SIGNATURE>

<NAME>
PROJECT MANAGER
<UPMO CLUSTER>

<SIGNATURE>

<NAME>
PROJECT DIRECTOR
<UPMO CLUSTER>

<NAME>

DIRECTOR IV, BUREAU OF DESIGN

<SIGNATURE>

<SIGNATURE>

<NAME>
ASSISTANT SECRETARY FOR TECHNICAL SERVICES

<SIGNATURE>

<NAME>
UNDERSECRETARY FOR TECHNICAL SERVICES

DATE

15mm from edge of the paper

Revised Plan prepared by the Contractor, checked and recommended by UPMO Cluster and approved at the Central Office



<UPMO CLUSTER> <ADDRESS>

C.Y. <YEAR> PROJECT **REVISED PLAN FOR**

<NAME OF PROJECT>

<SECTION>

<LOCATION>

<STATION LIMITS>

<NET LENGTH>

<ROAD SECTION / BRIDGE ID>

PREPARED:

DATE

SUBMITTED

RECOMMENDED:

APPROVED:

<SIGNATURE>

<NAME> PROJECT MANAGER <CONTRACTOR NAME>

<SIGNATURE>

<NAME> PROJECT MANAGER <UPMO GLUSTER>

DATE

<SIGNATURE>

<NAME> PROJECT DIRECTOR <UPMO CLUSTER>

<SIGNATURE>

<NAME> DIRECTOR IV, BUREAU OF DESIGN

DATE

<SIGNATURE>

<NAME> ASSISTANT SECRETARY FOR TECHNICAL SERVICES

<SIGNATURE>

<NAME> UNDERSECRETARY FOR TECHNICAL SERVICES DATE

Revised Plan prepared by the Contractor, concurred by the Design Consultant, checked and recommended by UPMO Cluster and approved at the Central Office 15mm from edge of the paper



<UPMO CLUSTER> <ADDRESS>

C.Y. <YEAR> PROJECT REVISED PLAN FOR

<NAME OF PROJECT>

<SECTION>

<LOCATION>

<STATION LIMITS>

<NET LENGTH>

<ROAD SECTION / BRIDGE ID>

MOTE THE PROPERTY OF SHAPE SEPARTISETY CHECKS AS, SERVER 2002. THE PROPERTY OF SHAPE 2002. THE PROPERTY OF SHAPE 2002. THE PROPERTY OF SHAPE 2002. THE SHAPE 2

TE: ISUAKT TO ITEM S.A OF ANNEX 'S' OF THE REVISED IMPLEMENT

THE CONSTRUCTION EMPERATION COMMITTANT SHALL BE HELD FILLY REPORTED. FOR THE ACCURATE THE HELD FILLY REPORTED. FOR THE ACCURATE THE THE OFFICE CHARGE OF THE ACCURATE THE OFFICE CHARGE OF THE ACCURATE THE OFFICE OF CONTRIBUTION OF THE ACCURATE OF THE ACCU

PROJECT MANAGER

PREPARED:

REVIEWED AND SUBMITTED:

RECOMMENDED:

DATE

APPROVED:

<SIGNATURE>

<SIGNATURE>

<SIGNATURE>

<SIGNATURE>

<SIGNATURE>

<SIGNATURE>

<NAME>
PROJECT MANAGER
<CONTRACTOR NAME>

<NAME>
PROJECT MANAGER
<CONSRUCTION SUPERVISION CONSULTANT>
DATE

<NAME>
PROJECT DIRECTOR
<UPMO CLUSTER>

<NAME>
DIRECTOR IV, BUREAU OF DESIGN

DATE

<NAME>
ASSISTANT SECRETARY FOR TECHNICAL SERVICES

FOR S <NAME>
UNDERSECRETARY FOR
TECHNICAL SERVICES
DATE

DATE

D/

Revised Plan for UPMO implemented projects with Construction Supervision Consultant, prepared by the Contractor, checked by the Consultant, checked and recommended by UPMO Cluster, and approved at the Central Office

15mm from edge of the paper

"As-Built" Plan prepared by the Contractor and approved by the District Engineering Office

from edge of the paper



REPUBLIC OF THE PHILIPPINES DEPARTMENT OF PUBLIC WORKS AND HIGHWAYS

<REGIONAL OFFICE No.>
<DISTRICT ENGINEERING OFFICE>
<ADDRESS>

C.Y. <YEAR> PROJECT "AS-BUILT" PLAN FOR

<NAME OF PROJECT>

<SECTION>

<LOCATION>

<STATION LIMITS>

<NET LENGTH>

<ROAD SECTION / BRIDGE ID>

PREPARED:

SUBMITTED:

DATE

RECOMMENDED:

APPROVED:

<SIGNATURE>

<NAME>
PROJECT MANAGER
<CONTRACTOR NAME>

<SIGNATURE>

<NAME>
CHIEF, <IMPLEMENTING SECTION>

<SIGNATURE>

<NAME>
DISTRICT ENGINEER

<SIGNATURE>

<NAME>
ASSISTANT REGIONAL DIRECTOR

<SIGNATURE>

<NAME>
REGIONAL DIRECTOR

DATE

DATE

DATE



<REGIONAL OFFICE No.>
 <ADDRESS>

C.Y. <YEAR> PROJECT "AS-BUILT" PLAN FOR

<NAME OF PROJECT>

<SECTION>

<LOCATION>

<STATION LIMITS>

<NET LENGTH>

<ROAD SECTION / BRIDGE ID>

PREPARED:

DATE

SUBMITTED:

RECOMMENDED:

APPROVED:

<SIGNATURE>

<NAME>
PROJECT MANAGER
<CONTRACTOR NAME>

<SIGNATURE>

<NAME>
CHIEF, <IMPLEMENTING DIVISION>

<SIGNATURE>

<NAME>
ASSISTANT REGIONAL DIRECTOR

<NAME>
REGIONAL DIRECTOR

<SIGNATURE>

DATE

DATE



<REGIONAL OFFICE No.>
<ADDRESS>

C.Y. <YEAR> PROJECT "AS-BUILT" PLAN FOR

<NAME OF PROJECT>

<SECTION>

<LOCATION>

<STATION LIMITS>

<NET LENGTH>

<ROAD SECTION / BRIDGE ID>

PREPARED:

DATE

SUBMITTED:

DATE

RECOMMENDED:

APPROVED:

<SIGNATURE>

<NAME>
PROJECT MANAGER
<CONTRACTOR NAME>

<SIGNATURE>

<NAME>
CHIEF,<IMPLEMENTING DIVISION>

DATE

<SIGNATURE>

<NAME>
REGIONAL DIRECTOR

<SIGNATURE>

<NAME>
ASSISTANT SECRETARY FOR REGIONAL OPERATIONS

ATE

<SIGNATURE>

<NAME>
UNDERSECRETARY FOR REGIONAL OPERATIONS
DATE

edge of the



REPUBLIC OF THE PHILIPPINES DEPARTMENT OF PUBLIC WORKS AND HIGHWAYS

<UPMO CLUSTER> <ADDRESS>

C.Y. <YEAR> PROJECT "AS-BUILT" PLAN FOR

<NAME OF PROJECT>

<SECTION>

<LOCATION>

<STATION LIMITS>

<NET LENGTH>

<ROAD SECTION / BRIDGE ID>

PREPARED:

SUBMITTED:

DATE

RECOMMENDED:

APPROVED:

<SIGNATURE>

<NAME>
PROJECT MANAGER
<CONTRACTOR NAME>

<SIGNATURE>

<NAME>
PROJECT MANAGER
<UPMO CLUSTER>

<SIGNATURE>

<NAME>
PROJECT DIRECTOR
<UPMO CLUSTER>

<SIGNATURE>

<NAME>
ASSISTANT SECRETARY FOR UPMO OPERATIONS
DATE

<SIGNATURE>

<NAME>
UNDERSECRETARY FOR UPMO OPERATIONS



<UPMO CLUSTER> <ADDRESS>

C.Y. <YEAR> PROJECT "AS-BUILT" PLAN FOR

<NAME OF PROJECT>

<SECTION>

<LOCATION>

<STATION LIMITS>

<NET LENGTH>

<ROAD SECTION / BRIDGE ID>

PREPARED:

DATE

REVIEWED AND SUBMITTED:

RECOMMENDED

APPROVED:

<SIGNATURE>

<NAME> PROJECT MANAGER <CONTRACTOR NAME> <SIGNATURE>

<NAME> PROJECT MANAGER <CONSTRUCTION SUPERVISION CONSULTANT> DATE

<SIGNATURE>

<NAME> PROJECT DIRECTOR <UPMO CLUSTER>

<NAME> ASSISTANT SECRETARY FOR **UPMO OPERATIONS**

<SIGNATURE>

<SIGNATURE>

<NAME> UNDERSECRETARY FOR UPMO OPERATIONS

Annex "F - 1"

REDURI IC OF THE BHIS BROKER	PROJECT NAME AND LOCATION	SHEET CONTENTS:	DRAFTED:	REVIEWED AS TO DESIGN CONCRET	SUBMITTED:	DECEMBER OF THE PROPERTY OF TH	1	-	-
IENT OF PUBLIC WORKS AND HIGHWAYS			<signature name="" over=""></signature>				APPOVED;	SET NO.	SHEET NO
TRICT ENGINEERING OFFICE>			PREPARED:	<signature name="" over=""></signature>	<signature name="" over=""></signature>	<signature names<="" over="" td=""><td>SIGNATURE OVER MANUE.</td><td></td><td></td></signature>	SIGNATURE OVER MANUE.		
1001200			<signature name="" over=""> ENGINEER II</signature>	ENGINEER II DATE	CHIEF, PLANNING AND DESIGN SECTION	ASSISTANT DISTRICT ENGINEER	DISTRICT ENGINEER		
99.00	74.00	74.00	60.00	52.00	52.00	52.00	52.00	17.00	17.00
I	REPUBLIC OF THE PHURPHES FERT OF PUBLIC WORKS AND HIGHWAYS REGONAL OFFICE NA ACCRESS ACCRESS	ENT OF PUBLIC WORKS AND HIGHWAYS «REGOING, OFFICE» **CORESS** *	REPUBLIC OF THE PHERPIPES RETT OF PUBLIC WORKS AND HIGHWAYS SEQUEL OFFICEN ACCRESS ACCRESS	REPUBLIC OF THE PHILEPINES SET OF PUBLIC PU	REPUBLIC OF THE PREPARED S SECRETATIVE OVER NAME> SECRETATIVE OVER NAME> SECRETATIVE OVER NAME> SECRETATIVE OVER NAME> DECORRESS TALOR	REPORTS OF THE PHAPPINGS WORKES AND HIGHWAYS GESTAM OFFICE SAFETHING OFFICES ACCRESS STATES OVER NAMES SIGNATURE OVER NAMES SIGNATURE OVER NAMES ORDERS STATES OVER NAMES SIGNATURE OVER NAMES ORDERS STATES OVER NAMES ORDER NAMES STATES OVER NAMES STAT	REPORT OF PUBLIC WORKS AND HIGHWAYS	REPORT OF PUBLIC WORKS AND HIGHWAYS	PREPARED: SIGNATURE OVER NAME> DESTRUCT DESTR

Conceptual Design Plan prepared and approved by the District Engineering Office

<logo s=""></logo>	PREPARED:	PROJECT NAME AND LOCATION:	SHEET CONTENTS:	320	REVIEWED AS TO DESIGN CONCEPT:	RECOMMENDED:	APPROVED:		_
(1000)	<signature name="" over=""></signature>	-		DEPARTMENT OF PUBLIC WORKS AND HIGHWAYS		Posterior de la constantina della constantina de	APPROVED:	SET NO.	SHEET
<consultant s=""></consultant>	SUBMITTED:			<district engineering="" office=""> <address></address></district>	SIGNATURE OVER NAME> CHIEF, PLANNING AND DESIGN SECTION	SIGNATURE OVER NAME>	SIGNATURE OVER NAME> DISTRICT ENGINEER DATE		+
56.00	56.00	74.00	74.00	99.00	52.00	52.00	52.00	17.00	17.0

Conceptual Design Plan prepared by the Consultant and approved by the District Engineering Office

REPUBLIC OF THE PHILIPPINES	PROJECT NAME AND LOCATION:	SHEET CONTENTS.	PREPARED:	BANKITE .	REHEWES AN TO PERSON CONCEPT.	RECOMMENDED:	APPROVED:	SET NO.	SHEET NO
DEPARTMENT OF PUBLIC WORKS AND HIGHWAYS 4850NU OFFICE> CDISTRICT ENGINEERING OFFICE> 400RESS			SIGNATURE OVER NAME> ENGINEER II DATE	SIGNATURE OVER NAME> CHIEF, PLANNING AND DESIGN SECTION SHIT.	<signature name="" over=""></signature>	<signature name="" over=""> OSTROCT ENGINEER</signature>	SIGNATURE OVER NAME> REGIONAL DIRECTOR		
95.00	80.00	80.00	52.00	52.00	52.00	52.00	52,00	17.00	17.00

Conceptual Design Plan prepared by the District Engineering Office and approved by the Regional Office

<l0g0 s=""></l0g0>	PREPARED;	PROJECT NAME AND LOCATION:	SHEET CONTENTS:	400	REVIEWED AS TO DESIGN CONCEPT:		RECOMMENDED:	APPROVED:	T	T
-2000/0-	<signature name="" over=""> POSITION</signature>			REPUBLIC OF THE PHEUPPINES				ATTRACTOR.	SET NO.	SHEET
CONSULTANT/S>	SUBMITTED:				SIGNATURE OVER NAME> CHEF, PLANNING AND DESIGN SECTION TE	SIGNATURE OVER NAME> CHIEF, PLANNING AND DESIGN DVISION	SIGNATURE OVER NAME> DEFINE EXERCISE	SIGNATURE OVER NAME> REGIONAL DIRECTOR		+
55.00	56.00	71.50	71.50	53.00	52.00	52.00	52.00	52.00	17.00	17.0

Conceptual Design Plan prepared by the Consultant, checked and recommended by the District Engineering Office and approved by the Regional Office

Annex	"F	-	2"
-------	----	---	----

REPUBLIC OF THE PHILIPPINES	PROJECT NAME AND LOCKTON	SHEET CONTENTS	DRAFTED:	REVIEWED AS FOLDWARDS CONCUPT:	SUBMITTED:	1			
DEPARTMENT OF PUBLIC WORKS AND HIGHWAYS			<signature name="" over=""> POSITION</signature>	Control of the Contro	OUBMIT (ELD:	R/ICOMMENDED:	APPROVED:	SET NO.	SHEET
DEPARTMENT OF PUBLIC WORKS AND HIGHWAYS <regional no.="" office=""> ADDRESS-</regional>			PREPARED: SIGNATURE OVER NAME>	SIGNATURE OVER NAME> CHIEF, <concerned design="" p="" sections<=""></concerned>	SIGNATURE OVER NAME> CITEF, PLANNING AND DESIGN DIVISION	SIGNATURE OVER NAME>	<signature name="" over=""></signature>	0	1
99.00	74.00		POSITION	DATE	DATE	DATE DATE	REGIONAL DIRECTOR DATE		1
	14.00	74.00	60.00	52.00	52.00	52.00	52.00	17.00	17.00

Conceptual Design Plan prepared and approved by the Regional Office

<logo s=""></logo>	PREPARED:	PROJECT NAME AND LOCATION:	SHEET CONTENTS:	4000	REVIEWED AS TO DESIGN CONCEPT:		1			
-2000/0-	SIGNATURE OVER NAME>			- 666	NEVERTED AS TO DESIGN CONCEPT:		RECOMMENDED:	APPROVED:	SET NO.	SHEETN
<consultant s=""></consultant>	SUBMITTED : <signature name="" over=""> PROJECT MANAGER</signature>			REPUBLIC OF THE PHILIPPINES THE ARTIMENT OF PUBLIC WORKS AND HIGHWA SPECIONAL OFFICE No.> SADDRESS>	SIGNATURE OVER NAME>		The second secon	SIGNATURE OVER NAME> REGIONAL DIRECTOR	$\Gamma \subset \Gamma \subset I$	(C
55.00	56.00	71.50	71.50	53.00	1		DATE	DATE		\perp
				30.00	52.00	52.00	52.00	52.00	17.00	17.00

Conceptual Design Plan prepared by the Consultant and approved by the Regional Office

REPUBLIC OF THE PHILIPPINES	PROJECT HAMEAND LOCATION	SHEEF CONTENTS	PREPARED:	REVIEWED AS TO DICTION CONCERN.	RECOMMENDED:			1		_
REPUBLIC OF THE PHILIPPHIES DEPARTMENT OF PUBLIC WORKS AND HIGHWAYS REGIONAL OFFICE No.> **CODRESS**			SUBMITTED: SUBMITTED: SUBMITTED: SIGNATURE OVER NAME>	<signature name="" over=""> CHEF, CONCERNED DESIGN DIVISIONS BLIREAU OF DESIGN DATE BLIREAU OF DESIGN AND BLIREAU OF D</signature>	Tallocation College	(SEE COVER SHEET) < NAME> DRECTOR N, BUREAU OF DEBIGN	(SEE COVER SHEET) <name> ASSISTANT SECRETARY FOR</name>	(SEE COVER SHEET) <name> UNDERSECRETARY FOR</name>	SET NO.	SHEET NO
95.00	52.50	52.50	55.00	52.00	52.00	TATE OF THE PARTY	DATE TECHNICAL SERVICES	DATE TECHNICAL BERVICES	10	
				-	32.00	52.00	52.00	52,00	17.00	17.00

Conceptual Design Plan prepared by the Regional Office, checked and approved at the Central Office

<log0 \$=""></log0>	PREPARED:	PROJECT NAME AND LOCATION:	SHEET CONTENTS:	atth	CHECKED:	REVIEWED AS TO DESIGN CONCEPT:	RECOMMENDED:					
Localo	<signature name="" over=""></signature>			1980		The second of th	RECURRENEELE			APPROVED:	SET NO.	SHEET NO
	SUBMITTED:	1		PRINCES OF THE PHILIPPINES				(SEE COVER SHEET)	(SEE COVER SHEET)	(SEE COVER SHEET)		1 _
CONSULTANT/S>	<signature name="" over=""></signature>			DEPARTMENT OF PUBLIC WORKS AND INCOMATS	CHIEF, PLANNING AND DESIGN DVISION DATE	SIGNATURE OVER NAME> CHIEF, «CONCERNED DESIGN DIVISION» BUREAU OF DESIGN	SIGNATURE OVER NAME>	<name> DRECTOR IV, ILLIE ALL OF DESIGN</name>	ASSISTANT SECRETARY FOR	<name> UNDERSECRETARY FOR</name>	-	=
50.00	50.00	45.00	45.00	53.00	45.33	45.33	15.00	felt	DATE	DATE TECHNICAL SERVICES	T	
					-	40.00	45.33	45.33	45.33	45.34	17.00	17.00

Conceptual Design Plan prepared by the Consultant, checked and recommended by the Regional Office and approved at the Central Office

paper

the

οĘ

Conceptual Design Plan prepared by the Consultant, checked and recommended by the Bureau of Design, and approved at the Central Office

549.00

REPUBLIC OF THE PHILIPPINES	PROJECT NAME AND LOCATION:	SHEET CONTENTS	DRAFTED :	REVIEWED	вивыптер.	RECOMMENDED:	APPROVED.	SET NO.	SHEET
DEPARTMENT OF PUBLIC WORKS AND HIGHWAYS -RESONAL OFFICE No. - DISTRICT ENGINEERING OFFICE> - ADDRESS -			SIGNATURE OVER NAME> ENGINEERING ASSISTANT PREPARED: SIGNATURE OVER NAME> ENGINEERIN	SIGNATURE OVER NAME> ENGINEER II DATE	SIGNATURE OVER NAME> CHIEF, PLANNING AND DESIGN SEUTION DATE	SIGNATURE OVER NAME> ASSISTANT DISTRICT ENGINEER	<signature name="" over=""> DISTRICT EMSINEER DATE</signature>		
99.00	74.00	74.00	60.00	52,00	52.00	52,00	52.00	17,00	17.0

Detailed Engineering Design Plan prepared and approved by the District Engineering Office

<logo \$=""></logo>	PREPARED:	PROJECT NAME AND LOGATION.	SHEET CONTENTS	484	REVIEWED:	RECOMMENDED	APPROVED:	SÉT NO,	SHEET
<consultant s=""></consultant>	SUBMITTED: SUBMIT			DEPARTMENT OF PUBLIC OFFICE NO. GESCHOOL OFFICE NO. GESCHOOL OFFICE NO. CONSTRICT ENGINEERING OFFICES AGORESS AGORESS	SIGNATURE OVER NAME> CHEF, FLANNING AND DESIGN SECTION DATE	SIGNATURE OVER NAME> ASSISTANT DISTRICT ENGINEER			
56.00	56,00	74.00	74.00	99.00	52.00	52.00	52.00	17.00	17.0

Detailed Engineering Design Plan prepared by the Consultant and approved by the District Engineering Office

REPUBLIC OF THE PHILIPPINES	PROJECT NAME AND LOCATION	SHEEL CONTENTS	PREPARED:	SUBMITTED.	REVIEWED:	RECOMMENDED	APPROVED.	SET NO.	SHEET NO
DEFARTMENT OF PUBLIC WORKS AND HIGHWAYS «EGONUL OFFICE».» OISTRICT ENGINEERING OFFICE» «ADDRESS»			SIGNATURE OVER NAME> ENGINEER II DATE		SIGNATURE OVER NAME> CHIEF, PLANNING AND DESIGN DV/SION	SIGNATURE OVER NAME> DISTRICT ENGINEER	SIGNATURE OVER NAME> REGULAL DIRECTOR CATE		E
95,00	80.00	80.00	52,00	52.00	52,00	52.00	52,00	17,00	17,00

Detailed Engineering Design Plan prepared by the District Engineering Office and approved by the Regional Office

<l0g0 s=""></l0g0>	PREPARED:	PROJECT NAME AND LOCATION:	SHEET CONTENTS	490	REVIEWED		RECOMMENDED	APPROVED	SET NO.	SHEET N
CONSULTANT/S>	SUBMITTED: SUBMITTED: SIGNATURE OVER NAME> PROJECT MANAGER			ADDRESS OF THE PROPERTY OF T	SIGNATURE OVER NAME> GHIEF, FLANNING AND DESIGN SECTION DATE		<signature name="" over=""> DISTRICT ENGINEER LATE</signature>	SIGNATURE OVER NAME> REGIONAL DIRECTOR		
55.00	56.00	71,50	71.50	53.00	52.00	52,00	52.00	52.00	17.00	17.00

Detailed Engineering Design Plan prepared by the Consultant, checked and recommended by the District Engineering Office and approved by the Regional Office

Annex "G - 2"

REPUBLIC OF THE PHILIPPINGS	PHOLECT HAME AND LOCATION:	THEET CONTENTS:	ORAFTED:	==-6¢WEEE	SUBMITTED:	THE COMMENCE OF	APPROVED:	SET NO.	SHEET
DEPARTMENT OF PUBLIC WORKS AND HIGHWAYS REGIONAL OFFICE No.> ADDRESS			SIGNATURE OVER NAME> ENGREEPING ASSISTANT PREPARED: SIGNATURE OVER NAME> ENGREER II	<signature name="" over=""> CHEF, CONCERNED DESIGN SECTIONS DATE</signature>	SIGNATURE OVER NAME> CHIEF, PLANNING AND DESIGN DIVISION LET	SIGNATURE OVER NAME> ASSISTANT REGIONAL DIRECTOR	SIGNATURE OVER NAME> REGICNAL DIRECTOR DATE		
99.00	74.00	74.00	60.00	52.00	52.00	52.00	52.00	17.00	17.00

Detailed Engineering Design Plan prepared and approved by the Regional Office

<logo s=""></logo>	PREPARED:	PROJECT NAME AND LOCATION:	SHEET CONTENTS:	at 100 to	REVIEWED:		RECOMMENDED:		_	_
1,000/32	<signature name="" over=""></signature>			1090			NOCOMBRENEDS:	APPROVED:	SET NO.	SHEET
CONSULTANT/S>	SUBMITTED:	1		DEPARTMENT OF THE PHEATHRES DEPARTMENT OF THE PHEATHRES	SIGNATURE OVER NAME>	<signature name="" over=""></signature>	SIGNATURE OVER NAME>	SIGNATURE OVER NAME>		
400REMP	SIGNATURE OVER NAME> PROJECT MANAGER			HEEDONA OFFICE HILL NAXWEED	CHIEF, PLANNING AND DESIGN SECTION DATE	CHEF, PLANNING AND DESIGN DYISION	ASSISTANT REGIONAL DIRECTOR	REGIONAL DIRECTOR	V	
55.00	56.00	71.50	71.50	53.00	52.00	52.00	52.00	52.00	17.00	17.0

Detailed Engineering Design Plan prepared by the Consultant and approved by the Regional Office

REPUBLIC OF THE PHILIPPINES	PROJECT NAME AND LOCATION:	Settl Corepre	PREPARED:	REVIEWED AS PRESENTED:	RECOVAMENDED			APPROVED:	SET NO.	SHEET N
DEPARTMENT OF PUBLIC WORKS AND HIGHWAYS REGIONAL OFFICE No.> 400RESS			SUGNATURE OVER NAME> POSITION SUBMETTED: <signature name="" over=""> CHEE PLANNED AND DESIGNATURED CHEE PLANNED AND DESIGNATIONADER CHEE PLANNED</signature>	SIGNATURE OVER NAME> CHEE, CONCERNED DESIGN DIVISIONS BUREAU OF DESIGN		(SEE COVER SHEET) <name> DRECTOR N, BUREAU OF DESKIN</name>	(SEE COVER SHIEET) <name> ASSISTANT SECRETARY FOR TECHNICAL SERVICES</name>	(SEE COVER SHEET) <name> UNDESECRETARY FOR TECHNICAL SERVICES</name>	0	
95.00	52.50	52.50	55.00	52,00	52.00	52.00	52.00	52.00	-	_

Detailed Engineering Design Plan prepared by the Regional Office, checked and approved at the Central Office

<logo s=""></logo>	PROPARED:	PROJECT NAME AND LOCATION:	SHEET CONTENTS:	J60%	CHECKED:	REVIEWED AS PRESENTED:	RECOMMENDED:				1	_
20000	SIGNATURE OVER NAME>			(AB)				(SEE COVER SHEET)	(SEE COVER SHEET)	(SEE COVER SHEET)	SET NO.	SHEET
CONSULTANT/S>	SUBMITTED:			REGIONAL OFFICE NO SEGMENT OF PUBLIC WOODS AND PROMISE NO SEGMENT OF PUBLIC WOODS AND PROMISE NO SEGMENT OF PUBLIC	SIGNATURE OVER NAME> GHEF, PLANNING AND DESIGN DATE DATE	SIGNATURE OVER NAME> CHIEF, «CONCERNED DESIGN DIVISION» BUREAU OF DESIGN	SIGNATURE OVER NAME> III GIONAL DIRECTOR		ASSISTANT SECRETARY FOR TECHNICAL SERVICES	(SECCOVER SHEET)	-	+
50.00	50,00	45.00	45.00	53.00	45.33	45.33	45.33	45.33	45.33	DATI	-	-

Detailed Engineering Design Plan prepared by the Consultant, checked and recommended by the Regional Office and approved at the Central Office

Annex "G - 3"

52.00

(SEE COVER SHEET)

45.34

(SEE COVER SHEET)

42.00

<NAMF>

52.00

<NAMF>

52.00

52.00

SET NO.

17.00 17.00

SET NO.

17.00 17.00

SET NO.

17.00

SET NO.

17.00 17.00

SET NO.

17.00 17.00

SET NO.

17.00

SHEET NO

SHEET NO.

17.00

SHEET NO.

BHEET NO.

SHEET NO

17.00

74.00

<SIGNATURE OVER NAME>

74.00

56.00

56.00

(for Design and Build Projects)

52.00

52.00

99.00

Detailed Engineering Design Plan prepared by the Contractor and approved by the District Engineering Office

Imm from edge of the paper

15mm from edge of the paper

15mm from edge of the paper

"As-Staked" Plan prepared by the Contractor, checked and Recommended by UPMO Cluster and approved at the Central Office

<logo s=""></logo>	PREPARED:	<logo s=""></logo>	REVIEWED AND SUBMITTED:	PROJECT WANT AND LOCATION:	A)	CHECKED:	REVIEWED AS PRESENTED:	RECOMMENDED:			APPHOVED	SHEET NO
<contractor s=""></contractor>	SIGNATURE OVER NAME> PROJECT MANAGER DATE	<consultant s=""></consultant>	<signature name="" over=""> PROJECT MANAGER WITE</signature>	BEET CONTENT:	REPUBLIC OF THE PHILIPPINES ARTHERN OF PUBLIC WORKS AND HIGHWAY GPMO CUSTER	SIGNATURE OVER NAME>		<signature name="" over=""> PROJECT OF OR AUPMO CLUSTER></signature>	(SEE COVER SHEET) NAME> DRECTOR IV.	(SEE COVER SHEET) NAME> ASSISTANT SECRETARY FOR TECHNICAL BERVICES	(SEE COVER SHEET) <name> UNDERSEGRETARY FOR TECHNICAL SERVICES</name>	-
40.00	44.00	40.00	44.00	47.00	53.00	44.00	44.00	44.00	44.00	44.00	44.00	17.00

"As-Staked" Plan for UPMO implemented projects with Construction Supervision Consultant, prepared by the Contractor, checked by the Consultant, checked and recommended by UPMO Cluster, and approved at the Central Office

Annex "I - 1"

<logo s=""></logo>	PROTECTO:	PROJECT NAME AND LOCATION	SHEET (CONTENTS)	- 49	CHECKED:	SUBMITTED:	HEMENED	PERCOMMENDED:	APPROVED:	SET NO.	SHEET NO
CONTRACTOR/S>	SIGNATURE OVER NAME> PROJECT MANAGER			REPUBLIC OF THE PHILIPPINES ARTIMENT OF PUBLIC WORKS AND HIGHWAY I REGIONAL OFFICE No. OBSTRICT ENGINEERING OFFICE> «ADDRESS»	SIGNATURE OVER NAME> PROJECT ENGINEER	SIGNATURE OVER NAME> □ USS, SUPPLEMENTING SECTIONS DATE			SIGNATURE OVER NAME> DISTRICT ENGINEER DATE	\bigcirc	\in
50.00	50.00	51.00	51.00	53.00	52.00	52.00	52.00	52.00	52.00	17.00	17.00

Revised Plan prepared by the Contractor and approved by the District Engineering Office

<logo \$=""></logo>	PREPARED;	PROJECT NAME AND LOCATION:	SHEET CONTEXTS:		CHECKEO;	SUBMITTED:	REVIEWED;	RECOMMENDED:	APPROVED:	SET NO.	SHEET N
CONTRACTOR/S>	SIGNATURE OVER NAME> PROJECT MANAGER DATE			REPUBLIC OF THE IMPLIEPINGS OF FUBLIC WORKS AND HIGHWA		SIGNATURE OVER NAME> CHEF, SUPPLEMENTING BECTIONS	SIGNATURE OVER NAME> CHEF, PLANNING AND DESIGN SECTION	SIGNATURE OVER NAME> ASSISTANT DISTRICT ENGINEER DATE	SIGNATURE OVER NAME> DISTRICT DATE	Θ	\in
50.00	50.00	51.00	51.00	53.00	52.00	52.00	52.00	52.00	52.00	17.00	17.00

Revised Plan prepared by the Contractor, concurred by the Design Consultant and approved by the District Engineering Office

<1.0G0/S>	PREPARED	PROJECT NAME AND LOCATION	SHEET CONTENTS:		CHECKED:	REVIEWED:	песомменено		APPROVED:	SET NO.	SHEET NO
<contractor s=""></contractor>	SIGNATURE OVER NAME> PROJECT MANAGER DAU:			REPUBLIC OF THE PHILEPPINES DEPARTMENT OF PUBLIC WORKS AND HIGHWAY -REGIONAL CHEEK IN-> -OSTRICT ENOMERING OFFICE- -ACCRESS-> -ACCRESS->	SIGNATURE OVER NAME> PROJECT ENGINEER SUMMITED: SIGNATURE OVER NAME> CHES GENTEMENTERS SECTION	SIGNATURE OVER NAME> CHES, PLANNING AND DESIGN SECTION DATE	SIGNATURE OVER NAME> DISTRICT ENGINEER	SIGNATURE OVER NAME> ASSISTANT REGIONAL DIRECTOR	<signature name="" over=""> RECONAL INVECTOR DATE</signature>		0
50.00	50.00	50.00	50.00	53.00	54.00	. 52.00	52.00	52.00	52.00	17.00	17.00

Revised Plan prepared by the Contractor, checked and recommended by the District Engineering Office and approved by the Regional Office

<l0g0 \$=""></l0g0>		PROJECT NAME AND LOCATION:	SHEET CONTENTS:	- 6	CHECKED:	SUBMITED:	REVIEWED:	RECOMMENDED:		APPROVED:	SET NO.	SHEET
<contractor s=""></contractor>	SIGNATURE OVER NAME> PROJECT MANAGER DATE			REPUBLIC OF THE PHILIPPINES PHARTMENT OF PUBLIC WORKS AND HIGHWAYS -ESSORU, OFFICENAONSTRUCT ENGINEERING OFFICENAADDRESS-	SIGNATURE OVER NAME> PROJECT ENGINEER	SIGNATURE OVER NAME	SIGNATURE OVER NAME OF THE PLANNING AND DESIGN IF CTION	SIGNATURE OVER NAME>	IGNATURE OVER NAMES	SIGNATURE OVER NAME>		\in
50.00	50.00	51.00	51.00	53.00		-					17.00	17.00

Revised Plan prepared by the Contractor, concurred by the Design Consultant, checked and recommended by the District Engineering Office and approved by the Regional Office

									Annex	"I - 2"	
<l0g0 s=""></l0g0>		PROJECT NAME AND LOCATION.	SHEET CONTENTS:		GHENED:	DADMATED	REVIEWED:	RECOMMENCES	APPROVED:	SET NO.	SHEE
<contractor s=""></contractor>	SIGNATURE OVER NAME> PROJECT MANAGER DATE			REPUBLIC OF THE PHYLIPPINGS FARTMENT OF PUBLIC WORKS AND HIGHWAYS SHOULD FINE NO.> SHOULD FINE NO.>		SIGNATURE OVER NAME> CHIES, GARRIED MUSICIPE	SIGNATURE OVER NAME>	SIGNATURE OVER NAME> ASSISTANT REGIONAL DIRECTOR	< SIGNATURE OVER NAME > REGIONAL DIRECTOR		
50.00	50.00	51.00	51.00	53.00	52.00	52.00	52.00	52.00	52.00	17.00	17
					549.00			04.00	Je.ou	17.00	17.
						SUBMITTED:	REVIEWED:	I		SET NO.	
<logo s=""></logo>	PROPARED: <signature name="" over=""></signature>	PROJECT NAME AND LOCATION:	SHEET CONTENTS:	REPUBLIC OF THE PHILIPPINES THE ATTRIBUT OF PUBLIC WORKS AND HIGHWAYS	SIGNATURE OVER MANES			RECOMMENDED:	APPROVED:		SHEE
	PROPARED: SIGNATURE OVER NAME> PROJECT MANAGER DATE	PROJECT NAME AND LOCATION:	SHEET CONTENTS:	REPUBLIC OF THE PHILEPINES DISTATTMENT OF PUBLIC HOUSES AND INSTITUTE OF PUBLIC HOUSES AND INSTITUTE OF PUBLIC HOUSES AND INSTITUTE OF PUBLIC HOUSES	SIGNATURE OVER NAME> PROJECT ENGINEER PAIR.	SIGNATURE OVER NAME> CHET, CHET LEMENTING DIVISIONS DETE.	SIGNATURE OVER NAME> CHEF, PLANNING AND DESIGN DIVISION	SIGNATURE OVER NAME> ASSISTANT REGIONAL DIRECTOR DATE	SIGNATURE OVER NAME> REGIONAL DIRECTOR DATE		SHEE
	<pre><signature name="" over=""></signature></pre>	51.00	51.00	REGIONAL OFFICE No.>	-SIGNATURE OVER NAME> PROJECT ENGINEER 52.00 549.00	SIGNATURE OVER NAMES CHET, CART CHECK THE OVER OUT OF THE OUT OF T	SIGNATURE OVER NAMES GHE, PLANNING AND DESIGN GYESION INTELL	SIGNATURE OVER NAMES ASSISTANT REGISTAL DIRECTOR DATE \$2.00	<signature name="" over=""></signature>	17.00	\in
CONTRACTOR/S>	SIGNATURE OVER NAME> PROJECT MANAGER DATE	51.00	51.00	SECANTIMENT OF PURISE WOODS AND INSTRUMYS GEGINAL OFFICE No. -ADDRESS- 53.00	-SIGNATURE OVER NAME> PROJECT ENGINEER 52.00 549.00	SIGNATURE OVER NAMES CHET, CART CHECK THE OVER OUT OF THE OUT OF T	SIGNATURE OVER NAMES GHE, PLANNING AND DESIGN GYESION INTELL	SIGNATURE OVER NAMES ASSISTANT REGISTAL DIRECTOR DATE \$2.00	SIGNATURE OVER NAME> REGIONAL DIRECTOR DATE	14	\in
CONTRACTOR/S>	SIGNATURE OVER NAME> PROJECT MANAGER DATE 50.00	51.00	51.00	SS.00 SOCIETY CONCURRENCE OF CONCUR	SIGNATURE OVER NAME> PROJECT ENGINEER 52.00 549.00 d by the Design Co	SIGNATURE OVER NAMESCHEF, CARP CHECK THE DOTS OF THE CHECK THE DOTS OF THE CHECK THE C	SIGNATURE OVER NAMES GHE, PLANNING AND DESIGN GYESION INTELL	SIGNATURE OVER NAMES ASSISTANT REGISTAL DIRECTOR DATE \$2.00	SIGNATURE OVER NAME> REGIONAL DIRECTOR DATE	14	17.
50.00 \$1.050/\$>	SIGNATURE OVER NAME> PROJECT MANAGER DATE 50.00	51.00 Revised Pl	an prepared by th	STANTISEN OF PURIL WOODS AND INSTITUTE BROWNING ORGANIA OFFICE No. -ADDRESS- 53.00 DE CONTractor, concurre ORGANIA OFFICE NO. REPUBLIC OF THE PURIL WHEEL	SIGNATURE OVER NAME> PROJECT ENGINEER 52.00 549.00 d by the Design Co	SIGNATURE OVER NAMES CHECK, CHECK CH	SIGNATURE OVER NAMES GHE, PLANNER AND DESIGN ON SIGN INTE 52.00 Ved by the Regions (SEE COVER SHEE VER NAMES NAMES	SIGNATURE OVER NAMES ASSISTANT REGIONAL INFECTION 52.00 AI Office (SEE COVER SHEET)	SIGNATURE OVER NAME> REGIONAL DIRECTOR DATE 52.00 APPRIDATE (SEE COVER SHEET)	17.00	17.0
CONTRACTOR/S> 50.00 4LOGO/S> CONTRACTOR/S> occurrence	SIGNATURE OVER NAME> PROJECT MANAGER 50.00 50.00 FOOTMACE SIGNATURE OVER NAME> PROJECT MANAGER PROJECT MANAGER	51.00 Revised Pl PROJECT NAME AND LOCATION:	an prepared by the	STATISHEN OF PREPARE WOODS AND INSTRUMYS SEGRIAN OFFICE BID ADDRESS 53.00 DE CONTractor, concurre PREPARE TO OF THE PREPARE SECRICAL OFFICE AND INSTRUMYS SECRICAL OFFICE AND INSTR	SIGNATURE OVER NAME> PROJECT EMONISM 52.00 549.00 d by the Design Co	SIGNATURE OVER NAMESCHEF, CARP CARP CARPON DAYS OF SECOND DAYS OF	SIGNATURE OVER NAMES GHE, RAWHAY AND DESIGN ON SIGN INTE 52.00 Ved by the Regions (SEE COVER SHEE VER NAMES NAMES	SSIGNATURE OVER NAME> SSIGNATURE OVER NAME> SSIGNATURE OVER NAME>	SIGNATURE OVER NAMES REGIONAL DRIEGTOR DATE 52.00	17.00	17.
50.00 \$1.030/\$>	SIGNATURE OVER NAME> PROJECT MONAGER 50.00 PROTENIES SIGNATURE OVER NAME>	51.00 Revised Pl	an prepared by th	STANTISEN OF PURIL WOODS AND INSTITUTE BROWNING ORGANIA OFFICE No. -ADDRESS- 53.00 DE CONTractor, concurre ORGANIA OFFICE NO. REPUBLIC OF THE PURIL WHEEL	SIGNATURE OVER NAME> PROJECT BYGINER 52.00 549.00 d by the Design Co ***CONTROL OF THE PROJECT BY NAME PRO	SIGNATURE OVER NAMES CHECK, CHECK CH	SIGNATURE OVER NAME> GHE, PLANNIC AND DESIGN OVERSON JET! 52.00 Ved by the Regions (SEE COVER SHEE VER NAME> DESICTOR IV, BUREAU OF	SIGNATURE OVER NAMES ASSISTANT REGIONAL INFECTION 52.00 AI Office (SEE COVER SHEET)	SIGNATURE OVER NAMED REGIONAL DRIEGTOR DATE 52.00 APPRIDATE (SEE COVER SHEET) SHAMED UNDERGING STATING FOR	17.00	17.
50.00 \$\leq \text{LOGO/S}\$ \$\leq \text{CONTRACTOR/S}\$ \$\leq \text{CONTRACTOR/S}\$	SIGNATURE OVER NAME> PROJECT MANAGER 50.00 PROCESSIGNATURE OVER NAME> PROJECT MANAGER ANT 50.00	S1.00 Revised PI PROJECT INME AND LOCATION: 45.00	an prepared by the	STATISHEN OF PREPARE WOODS AND INSTRUMYS SEGRIAN OFFICE BID ADDRESS 53.00 DE CONTractor, concurre PREPARE TO OF THE PREPARE SECRICAL OFFICE AND INSTRUMYS SECRICAL OFFICE AND INSTR	SIGNATURE OVER NAME> PROJECT BROWNER 52.00 549.00 d by the Design Co ANTURE OVER NAME> PROJECT BROWNER SIGNATURE SIGNATURE SIGNATURE 45.33 549.00	SIGNATURE OVER NAMES CHEFT, CHEFT CH	SIGNATURE OVER NAMES GHE, PLANANC AND DESIGN GYISON BRIT 52.00 Ved by the Regions VER NAMES GRECTORY SHEE TO BRECTORY SHEEL 45.33	SSIGNATURE OVER NAME> ASSIGNAT REGIONAL DIRECTOR S2.00 S2.00 Al Office (SEE COVER SHEET) SNAME> ASSIGNAT REGIONAL DIRECTOR TOWNS ASSIGNATION FOR THE CONTENT FOR THE CON	SIGNATURE OVER NAME> REGIONAL DIRECTOR DATE 52.00 APPRILIPATE (SEE COVER SHEET) CHAMLE UNDERSCORPANY FOR DATE	17.00	17.0
CONTRACTOR/S> 50.00 4LOGO/S> CONTRACTOR/S> CONTRACTOR/S> 50.00	SIGNATURE OVER NAME> PROJECT MANAGER 50.00 PREPARE: SIGNATURE OVER NAME> PROJECT MANAGER DATE 50.00	S1.00 Revised PI PROJECT INME AND LOCATION: 45.00	an prepared by the	STATUSEN OF PLEASURED WORKS AND INSTRUCTION OF PLEASURED CONCURRENCE OF THE PRESENCE OF THE PR	SIGNATURE OVER NAME> PROJECT BROWNER 52.00 549.00 d by the Design Co ANTURE OVER NAME> PROJECT BROWNER SIGNATURE SIGNATURE SIGNATURE 45.33 549.00	SIGNATURE OVER NAMES CHEFT, CHEFT CH	SIGNATURE OVER NAMES GHE, PLANANC AND DESIGN GYISON BRIT 52.00 Ved by the Regions VER NAMES GRECTORY SHEE TO BRECTORY SHEEL 45.33	SSIGNATURE OVER NAME> ASSIGNAT REGIONAL DIRECTOR S2.00 S2.00 Al Office (SEE COVER SHEET) SNAME> ASSIGNAT REGIONAL DIRECTOR TOWNS ASSIGNATION FOR THE CONTENT FOR THE CON	SIGNATURE OVER NAME> REGIONAL DIRECTOR DATE 52.00 APPRILIPATE (SEE COVER SHEET) CHAMLE UNDERSCORPANY FOR DATE	17.00 Str MO.	17.0
\$0.00 \$\ \$\ \$0.00 \$\ \$0.00 \$\ \$\ \$0.00 \$\ \$\ \$0.00 \$\ \$\ \$\ \$\ \$\ \$\ \$\ \$\ \$\ \$\ \$\ \$\ \$\	SIGNATURE OVER NAME> PROJECT MANAGER 50.00 PREPARE: SIGNATURE OVER NAME> PROJECT MANAGER DATE 50.00	Revised Pl PROJECT INMERIAD LOCATION 45.00 Revised Plan pro	an prepared by the second separed by the Cor	STANDARD OF THE PIELEPINGS SIGNARD OF THE PIELEPINGS SIGN	SIGNATURE OVER NAME> PROJECT ENGINERY 52.00 549.00 d by the Design Co ***CONDECT ENGINERY S2.00 549.00 ***CONDECT ENGINERY ***C	SIGNATURE OVER NAMES CHEFT, CARPLESENTING DOVISIONE DESIR. 52.00 POSSUITANT AND APPROVED RESOURCE: RECOMMENDED: RECOMMENDED: RECOMMENDED: RESOURCE: RECOMMENDED: RESOURCE: RECOMMENDED: RESOURCE: RECOMMENDED: RESOURCE: RECOMMENDED: RESOURCE: RECOMMENDED: RECOMMENDE	SIGNATURE OVER NAMES CHEF, RANABOR AND DESIGNATORISON INTEL 52.00 VER DAMES (SEE COVER SHEE ANAMES MEETOR (SEE COVER SHEE ANAMES ANAMES ASSAULT (SEE COVER SHEE (SEE COVER SHEE ANAMES ANAMES ANAMES (SEE COVER SHEE ANAMES ANAMES ANAMES ANAMES ANAMES ANAMES ANAMES	SSIGNATURE OVER NAMEDASSITANT REGIONAL DIRECTOR S2.00 S2.00 S2.00 S2.00 S2.00 S3.00 S3.00 S3.00 SCENER SHEET) ASSESTANT REGIONAL DIRECTOR ASSESTANT REGIONAL DIRECTOR ASSESTANT REGIONAL DIRECTOR TECHNOLOGY 45.33 Central Office	SIGNATURE OVER NAME> REGIONAL DIRECTOR DATE 52.00 APPRILIMATE (SEE COVER SHEET) APPRILIMATE (SEE COVER SHEET) (SEE COVER SHEET) APPRILIMATE (SEE COVER SHEET)	17.00 Str MO.	17.4
CONTRACTOR/S> 50.00 <logo s=""> CONTRACTOR/S> 50.00 <logo s=""></logo></logo>	SIGNATURE OVER NAME> PROJECT MANAGER 50.00 50.00 SIGNATURE OVER NAME> PROJECT MANAGER PROJECT MANAGER PROJECT MANAGER PROJECT MANAGER PROJECT MANAGER SOLOO SIGNATURE OVER NAME>	Revised Pl PROJECT INMERIAD LOCATION 45.00 Revised Plan pro	an prepared by the second separed by the Cor	STANDARD OF THE PIELEPINGS SIGNARD OF THE PIELEPINGS SIGN	SIGNATURE OVER NAME> PROJECT ENGINEER 52.00 549.00 d by the Design Co stature over name PROJECT ENGINEER SIGNATURE SIGNATURE OVER NAME PROJECT ENGINEER SIGNATURE SIGNATURE SIGNATURE OVER NAME PROJECT ENGINEER SIGNATURE	SIGNATURE OVER NAMES CHEFT, CARP LEMENTHS DATABOOK Desire 52.00 PRESENTED: RECOMMENDED: REGIONAL D DATE 45.33 45.3 RESENTED: RECOMMENDED: RECOM	SIGNATURE OVER NAMESONER. RANAMO AND DESIGN GYESON WENT 52.00 VER NAMESONER. (SEE COVER SHEE SECTION BRECTORY, BARBAJOF INFO. INFO. (SEE COVER SHEE SECTION BRECTORY, BARBAJOF INFO. INFO. INFO. SECTION BRECTORY, BARBAJOF INFO. INFO. INFO. SECTION BRECTORY, BARBAJOF INFO. SECTION BRECT	SIGNATURE OVER NAME ASSISTANT REGIONAL DIRECTOR 52.00 SI Office (SEE COVER SHEET) ASSISTANT REGIONAL DIRECTOR 52.00 TO SEE COVER SHEET) (SEE COVER SHEET) (SEE COVER SHEET)	SIGNATURE OVER NAMED REGIONAL ORDER CTOR DATE 52.00 APPRENEED (SEE COVER SHEET) WALLIAM WAS ARREST OF TOR DATE 45.34	17.00 SET NO. 17.00	17.1 SHEET

— 15mm from edge of the paper

Annex "I - 3"

<logo s=""></logo>	MEPARD	PROJECT NAME AND LOCATION	SHEET CONTENTS:	-CO	CHECKED:	REVIEWED AS PRESENTED.	RECOMMENSES			APPROVED.	SET NO.	SHEET N
1200013	COOL TUDE OF THE STATE			REPUBLIC OF THE PRILIPPINES	SIGNATURE OVER NAME> PROJECT ENGINEER			(SEE COVER SHEET)	(SEE COVER SHEET)	(SEE COVER SHEET)		
<contractor s=""></contractor>	SIGNATURE OVER NAME> PROJECT MANAGER			OF PUBLIC WORKS AND HIGHWAY OF PUBLIC WORKS AND HIGHWAY ADDRESS	SUBMITTED: <signature name="" over=""> PROJECT MANAGER</signature>	SIGNATURE OVER NAME> CHEF, *CONCEINED DESIGN DIVISION> BURIEAU OF DESIGN	SIGNATURE OVER NAME> PROJECT DIRECTOR APPINO CLUSTER>	<name> DIRECTOR IV, BUREAU OF DESIGN DATE.</name>	ASSISTANT SECRETARY FOR TECHNICAL SERVICES DATE	NAME> UNDERSECRETARY FOR TECHNICAL SERVICES		*
50.00	50.00	45.00	45.00	53.00	45.33	45.33	45.33	45.33	45.33	45.34	17.00	17.00

Revised Plan prepared by the Contractor, checked and recommended by UPMO Cluster and approved at the Central Office

<logo s=""></logo>	PREPARED;	PROJECT NAME AND LOCATION:	SHEET CONTENTS:	REPUBLIC OF THE PHILEPPINES	SIGNATURE OVER NAME> PROJECT ENCINEER	REVIEWED AS PRESENTED:	RECOMMENDED:			(SEE COVER SHEET)	SET NO.	SHEET NO
	<pre><signature name="" over=""></signature></pre>					1		(SEE COVER SHEET)	(SEE COVER SHEET)			
<contractor s=""></contractor>	PROJECT MANAGER			<i cluster-<="" p="" pmo=""> <address-< p=""></address-<></i>	SIGNATURE OVER NAME> PROJECT MANAGER	SIGNATURE OVER NAME> CHEF, *CONCERNED DESIGN DIVISION> BUREAU OF DESIGN DATE		<name> DIRECTOR IV, BUREAU OF DESIGN EAST</name>	ASSISTANT SECRETARY FOR TECHNICAL SERVICES DATE	<name></name> UNDÉRSECRETARY FOR TECHNICAL SERVICES DATE	U	
50.00	50.00	45.00	45.00	53.00	45.33	45.33	45.33	45.33	45.33	45.34	17.00	17.00

Revised Plan prepared by the Contractor, concurred by the Design Consultant, checked and recommended by UPMO Cluster and approved at the Central Office

<logo s=""></logo>	PHERMED	<logo s=""></logo>	REVIEWED AND SUBMITTED:	PHICUECT HAME AND LOCATION	dia	CHEOGES	PROFESSION AS PROMISED.	HELCOHMI(HOEE):			APPICATE	SHEET NO.
<contractor s=""></contractor>	<signature name="" over=""> PROJECT MANAGER DATE</signature>	<consultant s=""></consultant>	SIGNATURE OVER NAME> PROJECT MANAGER DATE	SHEET CONTENTS	REPUBLIC OF THE PHILIPPINES EXPANTING IT OF PUBLIC WORKS AND HIGHWAYS ALPING CUSTERS -ADDRESS-	SIGNATURE OVER NAME> PROJECT MURCES DATE	CHEF, <concerned design="" division=""> SUREAU OF DESIGN</concerned>		(SEE COVER SHEET) NAME> OF ITEMEN <a href="</th"><th>(SEE COVER SHEET) NAME> ASSISTANT SECRETARY FOR TECHNICAL SERVICES</th><th>(SEE COVER SHEET) </th><th>0</th>	(SEE COVER SHEET) NAME> ASSISTANT SECRETARY FOR TECHNICAL SERVICES	(SEE COVER SHEET)	0
40.00	44.00	40.00	44.00	47.00	53.00	44.00	44.00	44.00	44.00	44.00	44.00	17.00

Revised Plan for UPMO implemented projects with Construction Supervision Consultant, prepared by the Contractor, checked by the Consultant, checked and recommended by UPMO Cluster, and approved at the Central Office

15mm from edge of the paper

"As-Built" Plan prepared by the Contractor, checked and recommended by UPMO Cluster and approved at the Central Office

<logo s=""></logo>		<logo s=""></logo>	REVIEWED AND SUBMITTED:	PHOLEC'S NAME AND LOCATIONS	All h	CHECKED:	REVIEWED:	RECOMMENDED:		APPROVED:	SET NO.	SHEET NO.
	SIGNATURE OVER NAME>	<consultant s=""></consultant>	SIGNATURE OVER NAME> PROJECT MANAGER	SHEET CONTENT:	REPUBLIC OF THE PUBLIPPINES OF PUBLIC WORKS AND HIGHWAYS	SIGNATURE OVER NAME>	<signature name="" over=""></signature>	<signature name="" over=""></signature>	(SEE COVER SHEET) NAME> ASSISTANT SECRETARY UPMO OPERATIONS DATE	(SEE COVER SHEET) CHAPTE> UNDERSECRETARY FOR UPMO OPERATIONS	0	
	PROJECT MANAGER				<ipmo cluster=""> <aboreas></aboreas></ipmo>			PROJECT				
40.00	44,00	40.00	44.00	74.00	53.00	44.00	44.00	44.00	44.00	44.00	17.00	17.00

"As-Built" Plan for UPMO implemented projects with Construction Supervision Consultant, prepared by the Contractor, checked by the Consultant, checked and recommended by UPMO Cluster, and approved at the Central Office

30mm from edge of the paper

15mm from edge of the paper

FOR CONCEPTUAL PLAN FOR DESIGN AND BUILD PROJECTS

NOTE: THE ABOVE DATA ARE FOR REFERENCE ONLY. THE PROCURING ENTITY DOES NOT GUARANTEE THAT THESE DATA ARE FULLY CORRECT, UP-TO-DATE, AND APPLICABLE TO THE PROJECT AT HAND. THE CONTRACTOR IS RESPONSIBLE FOR THE ACCURACY AND APPLICABILITY OF ALL DATA, INCLUDING THE ABOVE, THAT IT WILL USE IN ITS DESIGN AND BUILD PROPOSAL AND SERVICES.

LIABILITY WAIVER TO BE SIGNED BY THE DESIGN CONSULTANT/S FOR DETAILED ENGINEERING DESIGN PLANS

NOTE:

PURSUANT TO ITEM 5 OF ANNEX 'A' OF THE REVISED IMPLEMENTING RULES AND REGULATION OF R.A. 9184, THE APPROVAL BY THE AUTHORIZED GOVERNMENT OFFICIALS OF DETAILED ENGINEERING SURVEYS AND DESIGNS UNDERTAKEN BY CONSULTANTS NEITHER DIMINISHES THE RESPONSIBILITY OF THE LATTER FOR THE TECHNICAL INTEGRITY OF THE SURVEYS AND DESIGNS NOR TRANSFER ANY PART OF THAT RESPONSIBILITY TO THE APPROVING OFFICIALS.

THE DESIGN CONSULTANT SHALL BE HELD FULLY RESPONSIBLE FOR THE STRUCTURAL DEFECTS/FAILURES OF THE FACILITIES/STRUCTURES DUE TO FAULTY AND/OR INADEQUATE DESIGN AND SPECIFICATIONS EXCEPT FOR THE CHANGES MADE WITHOUT THE CONFORMITY OF THE CONSULTANTS.

PROJECT MANAGER <Consultant/s>

75.00 mm

USE 1.25 mm FONT SIZE

LIABILITY WAIVER FOR DETAILED ENGINEERING DESIGN PLAN PREPARED BY DESIGN AND BUILD CONTRACTOR

NOTE:

THE DESIGN AND BUILD CONTRACTOR SHALL BE SOLELY RESPONSIBLE FOR THE INTEGRITY OF THE DETAILED ENGINEERING DESIGN AND THE PERFORMANCE OF THE STRUCTURE IRRESPECTIVE OF THE APPROVAL OR CONFIRMATION BY THE PROCURING ENTITY.

THE CONTRACTOR SHALL BE HELD FULLY RESPONSIBLE FOR THE STRUCTURAL DEFECTS/FAILURES OF THE FACILITIES/STRUCTURES DUE TO FAULTY AND/OR INADEQUATE DESIGN AND SPECIFICATIONS EXCEPT FOR THE CHANGES MADE WITHOUT THE CONFORMITY OF THE CONTRACTOR.

PROJECT MANAGER

<Contractor/s>

75.00 mm

USE 1.25 mm FONT SIZE

LIABILITY WAIVER TO BE SIGNED BY THE CONSTRUCTION SUPERVISION CONSULTANT/S FOR "AS-STAKED" AND "AS-BUILT" PLANS

NOTE:

PURSUANT TO ITEM 6.4 OF ANNEX 'B' OF THE REVISED IMPLEMENTING RULES AND REGULATION OF R.A. 9184, THE CONSTRUCTION SUPERVISION CONSULTANT SHALL BE RESPONSIBLE FOR VERIFICATION AND CHECKING OF QUANTITIES AND QUALITIES OF WORK ACCOMPLISHED BY THE CONTRACTOR AS AGAINST THE APPROVED PLANS, SPECIFICATIONS AND PROGRAM OF WORKS.

THE CONSTRUCTION SUPERVISION CONSULTANT SHALL BE HELD FULLY RESPONSIBLE FOR THE FAILURE OF THE FACILITIES/STRUCTURES DUE TO POOR QUALITY OF WORKMANSHIP ACCOMPLISHED BY THE CONTRACTOR EXCEPT FOR THOSE FAILURE DUE TO FAULTY DESIGN AS PER APPROVED DETAILED ENGINEERING DESIGN PLAN. THE APPROVAL BY THE AUTHORIZED GOVERNMENT OFFICIALS OF "AS-STAKED", REVISED OR "AS-BUILT" PLANS UNDERTAKEN/CHECKED BY CONSTRUCTION SUPERVISION CONSULTANT NEITHER DIMINISHES THE RESPONSIBILITY OF THE LATTER FOR THE TECHNICAL INTEGRITY OF THE SAID PLANS NOR TRANSFER ANY PART OF THAT RESPONSIBILITY TO THE APPROVING OFFICIALS.

PROJECT MANAGER
<Consultant/s>

75.00 mm

─ USE 1.25 mm FONT SIZE

LIABILITY WAIVER FOR REVISED PLANS CONCURRED BY DED CONSULTANTS

NOTE: PURSUANT TO ITEM 7 OF DPWH DEPARTMENT ORDER NO. 50, SERIES 2002, THE DETAILED ENGINEERING DESIGN CONSULTANT ISSUE THIS NON-OBJECTION TO VARY TO THE RECOMMENDATION OF THE IMPLEMENTING OFFICE, INCORPORATING MAJOR CHANGES IN THE ORIGINAL DESIGN DURING THE PROJECT IMPLEMENTATION PROVIDED, HOWEVER, THAT THIS ISSUANCE WILL NOT RELIEVE THE ENTITY WHICH DESIGNED THE CHANGES OF ITS RESPONSIBILITY FOR SUCH. CONCURRED BY: PROJECT MANAGER <DED Consultant/s> 175.00 mm USE 1.25 mm FONT SIZE

LIABILITY WAIVER FOR REVISED PLANS CONCURRED BY DED CONSULTANTS WITH CONSTRUCTION SUPERVISION CONSULTANTS

NOTE:

PURSUANT TO ITEM 7 OF DPWH DEPARTMENT ORDER NO. 50, SERIES 2002, THE DETAILED ENGINEERING DESIGN CONSULTANT ISSUE THIS NON-OBJECTION TO VARY TO THE RECOMMENDATION OF THE CONSTRUCTION SUPERVISION CONSULTANT, INCORPORATING MAJOR CHANGES IN THE ORIGINAL DESIGN DURING THE PROJECT IMPLEMENTATION PROVIDED, HOWEVER, THAT THIS ISSUANCE WILL NOT RELIEVE THE ENTITY WHICH DESIGNED THE CHANGES OF ITS RESPONSIBILITY FOR SUCH.

CONCURRED BY:

PROJECT MANAGER <DED Consultant/s>

75.00 mm

USE 1.25 mm FONT SIZE



REPUBLIC OF THE PHILIPPINES ----

H=6.40mm Style = Arial Text Height = 6.40mm

H=7.80mm

H≃6.40mm

H≃9,00mm

H=9.00mm

DEPARTMENT OF PUBLIC WORKS AND HIGHWAYS -

H=9.00mm (Style = Arial Bold Text Height = 9.00mm

<REGIONAL OFFICE No.>
<DISTRICT ENGINEERING OFFICE> ____

Style = Arial Text Height = 7.80mm

<ADDRESS>

Style = Arial Text Height = 6.40mm

For all plans approved by the District Engineering Office



REPUBLIC OF THE PHILIPPINES

yle = Arial

DEPARTMENT OF PUBLIC WORKS AND HIGHWAYS

Text Height = 6.40mm

Style = Arial Bold

Text Height = 9.00mm

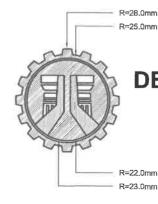
<REGIONAL OFFICE No > -

Style = Arial Text Height = 7,80mm

<ADDRESS>

H=6.40mm (Style = Arial Text Height = 6.40mm)

For all plans approved by the Regional Office



H=6.40mm Style = Arial Text Height = 6.40mm

I TOBEIC WORKS AND HIGHWATS

Text Height = 9.00mm

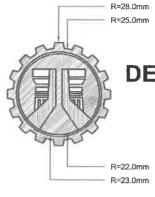
<up><UPMO CLUSTER> =

H=7.80mm Style = Arial Text Height = 7.80mm

<ADDRESS>

H=6.40mm Style = Arial
Text Height = 6.40mm

For all plans approved by UPMO



mm Style = Arial
Text Height = 6.40mm

Style = Arial Bold Text Height = 9.00mm

BUREAU OF DESIGN

Style = Arial Text Height = 7,80mm

MANILA ----

Style = Arial Text Height = 6.40mm

For all plans approved by the Bureau of Design

C.Y. <YEAR> PROJECT -----

H=6.40mm

REVISED PLAN FOR

H=6.40mm

H=7.80mm

<NAME OF PROJECT> ---

- H=8.00mm

H=6.00mm

<SECTION>

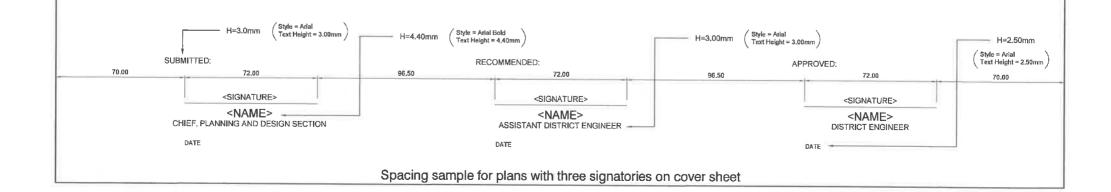
<LOCATION>

<STATION LIMITS>

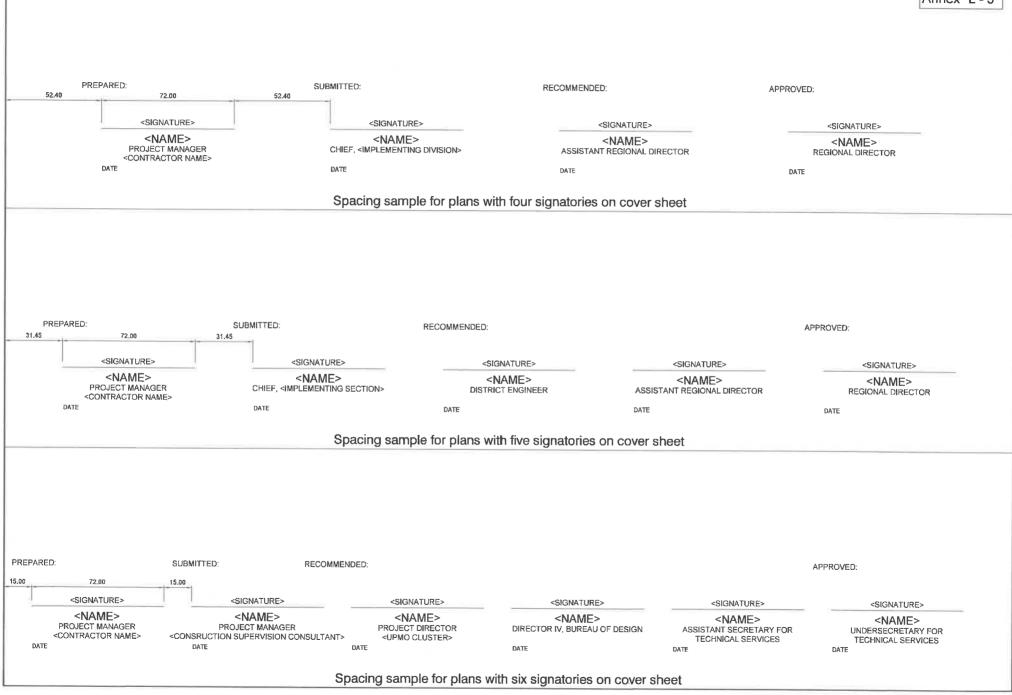
<NET LENGTH>

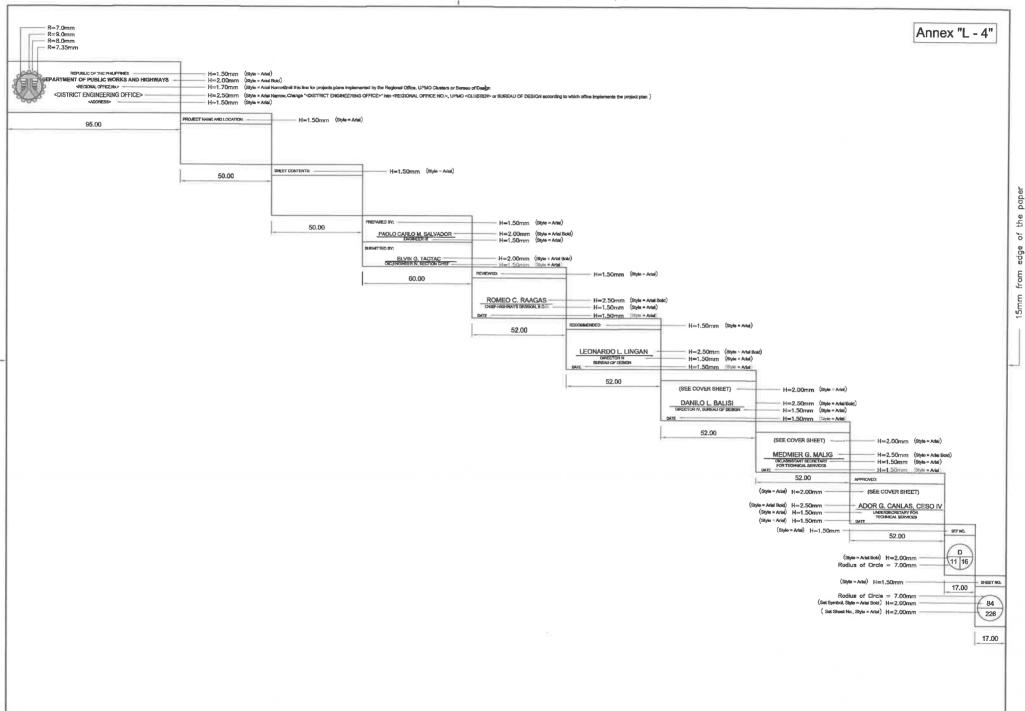
<ROAD SECTION / BRIDGE ID> _

For all plans implemented and approved by DPWH









the

õ

15mm from edge of the paper

15mm from edge of the paper

edge